

$XYZ_w = 84.1998, 88.59, 96.46$

$A = (a - a_n) Y$

$B = (b - b_n) Y$

$a = a_2 [x/y]$

$b = b_2 [z/y]$

$a_2 = 1$

$b_2 = -0,4$

$n = \text{D65}$

LABCab 85

Name und Spektralbereich

R_m 561_770 Y_m 495_770

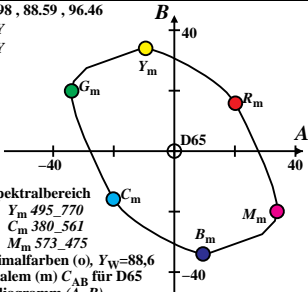
G_m 475_573 C_m 380_561

B_m 380_495 M_m 573_475

Ostwald-Optimalfarben (o), $Y_w = 88,6$

6 von maximalem (m) C_{AB} für D65

in Buntwertdiagramm (A, B)



$XYZ_w = 85.421, 88.59, 73.08$

$A = (a - a_n) Y$

$B = (b - b_n) Y$

$a = a_2 [x/y]$

$b = b_2 [z/y]$

$a_2 = 1$

$b_2 = -0,4$

$n = D50$

LABCab 85

Name und Spektralbereich

R_m 561_770 Y_m 495_770

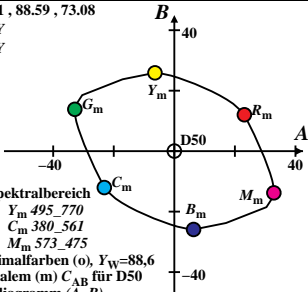
G_m 475_573 C_m 380_561

B_m 380_495 M_m 573_475

Ostwald-Optimalfarben (o), $Y_w = 88,6$

6 von maximalem (m) C_{AB} für D50

in Buntwertdiagramm (A, B)



$XYZ_w = 89.4154, 88.59, 57.3$

$A = (a - a_n) Y$

$B = (b - b_n) Y$

$a = a_2 [x/y]$

$b = b_2 [z/y]$

$a_2 = 1$

$b_2 = -0,4$

$n = P40$

LABCab 85

Name und Spektralbereich

R_m 561_770 Y_m 495_770

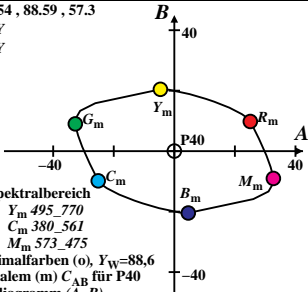
G_m 475_573 C_m 380_561

B_m 380_495 M_m 573_475

Ostwald-Optimalfarben (o), $Y_w = 88,6$

6 von maximalem (m) C_{AB} für P40

in Buntwertdiagramm (A, B)



$XYZ_w=97.3152, 88.59, 31.52$

$A = (a - a_n) Y$

$B = (b - b_n) Y$

$a = a_2 [x/y]$

$b = b_2 [z/y]$

$a_2 = 1$

$b_2 = -0,4$

$n = A00$

LABCab 85

Name und Spektralbereich

R_m 561_770 Y_m 495_770

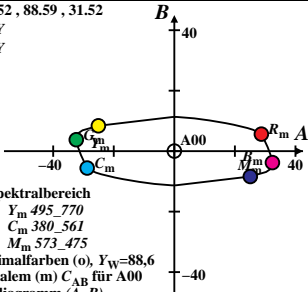
G_m 475_573 C_m 380_561

B_m 380_495 M_m 573_475

Ostwald-Optimalfarben (o), $Y_w=88,6$

6 von maximalem (m) C_{AB} für A00

in Buntwertdiagramm (A, B)



$XYZ_w = 88.5907, 88.59, 88.59$

$A = (a - a_n) Y$

$B = (b - b_n) Y$

$a = a_2 [x/y]$

$b = b_2 [z/y]$

$a_2 = 1$

$b_2 = -0,4$

$n = E00$

LABCab 85

Name und Spektralbereich

R_m 561_770 Y_m 495_770

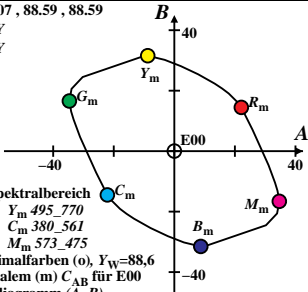
G_m 475_573 C_m 380_561

B_m 380_495 M_m 573_475

Ostwald-Optimalfarben (o), $Y_w = 88,6$

6 von maximalem (m) C_{AB} für E00

in Buntwertdiagramm (A, B)



$XYZ_w = 86.8818, 88.59, 104.73$

$A = (a - a_n) Y$

$B = (b - b_n) Y$

$a = a_2 [x/y]$

$b = b_2 [z/y]$

$a_2 = 1$

$b_2 = -0,4$

$n = C00$

LABCab 85

Name und Spektralbereich

R_m 561_770 Y_m 495_770

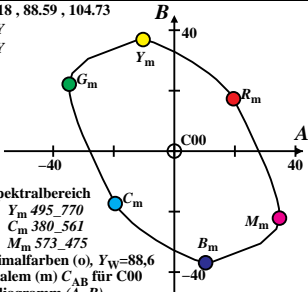
G_m 475_573 C_m 380_561

B_m 380_495 M_m 573_475

Ostwald-Optimalfarben (o), $Y_w = 88,6$

6 von maximalem (m) C_{AB} für C00

in Buntwertdiagramm (A, B)



$XYZ_w=90.421, 88.59, 71.81$

$A = (a - a_n) Y$

$B = (b - b_n) Y$

$a = a_2 [x/y]$

$b = b_2 [z/y]$

$a_2 = 1$

$b_2 = -0,4$

$n = P00$

LABCab 85

Name und Spektralbereich

R_m 561_770 Y_m 495_770

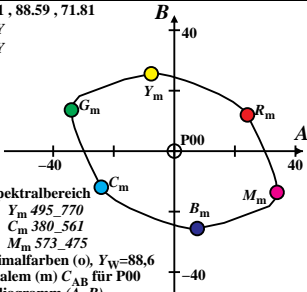
G_m 475_573 C_m 380_561

B_m 380_495 M_m 573_475

Ostwald-Optimalfarben (o), $Y_w=88,6$

6 von maximalem (m) C_{AB} für P00

in Buntwertdiagramm (A, B)



$XYZ_w = 86.7591, 88.59, 105.38$

$A = (a - a_n) Y$

$B = (b - b_n) Y$

$a = a_2 [x/y]$

$b = b_2 [z/y]$

$a_2 = 1$

$b_2 = -0,4$

$n = Q00$

LABCab 85

Name und Spektralbereich

R_m 561_770 Y_m 495_770

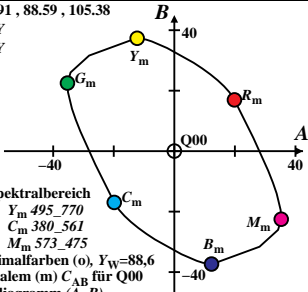
G_m 475_573 C_m 380_561

B_m 380_495 M_m 573_475

Ostwald-Optimalfarben (o), $Y_w = 88,6$

6 von maximalem (m) C_{AB} für Q00

in Buntwertdiagramm (A, B)



$XYZ_w = 83.9954, 88.59, 95.08$

$A = (a - a_n) Y$

$B = (b - b_n) Y$

$a = a_2 [x/y]$

$b = b_2 [z/y]$

$a_2 = 1$

$b_2 = -0,4$

$n = \text{D65}$

LABCab 85

Name und Spektralbereich

R_m 561_770 Y_m 495_770

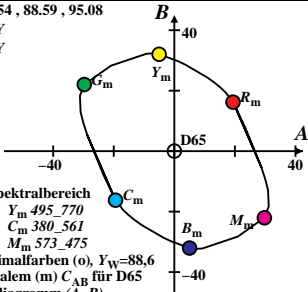
G_m 475_573 C_m 380_561

B_m 380_495 M_m 573_475

Ostwald-Optimalfarben (o), $Y_w = 88,6$

6 von maximalem (m) C_{AB} für D65

in Buntwertdiagramm (A, B)



$XYZ_w = 85.6893, 88.59, 72.12$

$A = (a - a_n) Y$

$B = (b - b_n) Y$

$a = a_2 [x/y]$

$b = b_2 [z/y]$

$a_2 = 1$

$b_2 = -0,4$

$n = D50$

LABCab 85

Name und Spektralbereich

R_m 561_770 Y_m 495_770

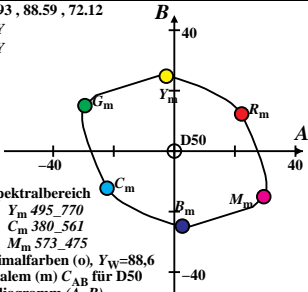
G_m 475_573 C_m 380_561

B_m 380_495 M_m 573_475

Ostwald-Optimalfarben (o), $Y_w = 88,6$

6 von maximalem (m) C_{AB} für D50

in Buntwertdiagramm (A, B)



$XYZ_w=90.1416, 88.59, 57.09$

$A = (a - a_n) Y$

$B = (b - b_n) Y$

$a = a_2 [x/y]$

$b = b_2 [z/y]$

$a_2 = 1$

$b_2 = -0,4$

$n = P40$

LABCab 85

Name und Spektralbereich

R_m 561_770 Y_m 495_770

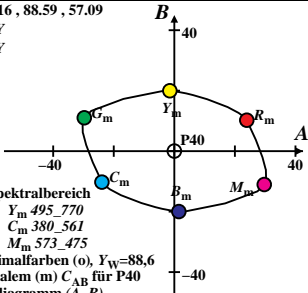
G_m 475_573 C_m 380_561

B_m 380_495 M_m 573_475

Ostwald-Optimalfarben (o), $Y_w=88,6$

6 von maximalem (m) C_{AB} für P40

in Buntwertdiagramm (A, B)



$XYZ_w=98.468, 88.59, 31.18$

$A = (a - a_n) Y$

$B = (b - b_n) Y$

$a = a_2 [x/y]$

$b = b_2 [z/y]$

$a_2 = 1$

$b_2 = -0,4$

$n = A00$

LABCab 85

Name und Spektralbereich

R_m 561_770 Y_m 495_770

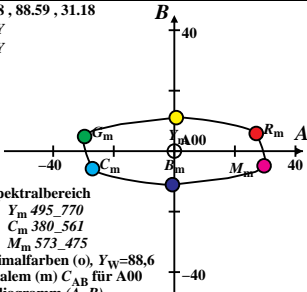
G_m 475_573 C_m 380_561

B_m 380_495 M_m 573_475

Ostwald-Optimalfarben (o), $Y_w=88,6$

6 von maximalem (m) C_{AB} für A00

in Buntwertdiagramm (A, B)



$XYZ_w = 88.5818, 88.59, 88.59$

$A = (a - a_n) Y$

$B = (b - b_n) Y$

$a = a_2 [x/y]$

$b = b_2 [z/y]$

$a_2 = 1$

$b_2 = -0,4$

$n = E00$

LABCab 85

Name und Spektralbereich

R_m 561_770 Y_m 495_770

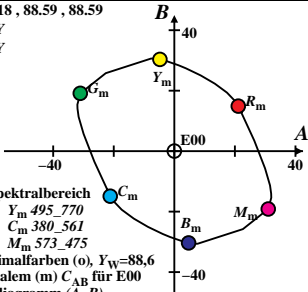
G_m 475_573 C_m 380_561

B_m 380_495 M_m 573_475

Ostwald-Optimalfarben (o), $Y_w = 88,6$

6 von maximalem (m) C_{AB} für E00

in Buntwertdiagramm (A, B)



$XYZ_w = 86.1862, 88.59, 102.89$

$A = (a - a_n) Y$

$B = (b - b_n) Y$

$a = a_2 [x/y]$

$b = b_2 [z/y]$

$a_2 = 1$

$b_2 = -0,4$

$n = C00$

LABCab 85

Name und Spektralbereich

R_m 561_770 Y_m 495_770

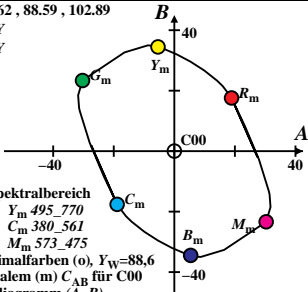
G_m 475_573 C_m 380_561

B_m 380_495 M_m 573_475

Ostwald-Optimalfarben (o), $Y_w = 88,6$

6 von maximalem (m) C_{AB} für C00

in Buntwertdiagramm (A, B)



$XYZ_w=90.6941, 88.59, 71.98$

$A = (a - a_n) Y$

$B = (b - b_n) Y$

$a = a_2 [x/y]$

$b = b_2 [z/y]$

$a_2 = 1$

$b_2 = -0,4$

$n = P00$

LABCab 85

Name und Spektralbereich

R_m 561_770 Y_m 495_770

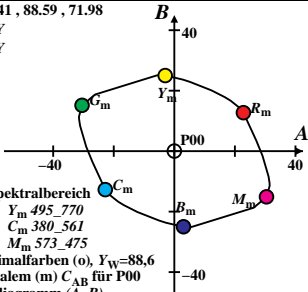
G_m 475_573 C_m 380_561

B_m 380_495 M_m 573_475

Ostwald-Optimalfarben (o), $Y_w=88,6$

6 von maximalem (m) C_{AB} für P00

in Buntwertdiagramm (A, B)



$XYZ_w = 86.5081, 88.59, 104.91$

$A = (a - a_n) Y$

$B = (b - b_n) Y$

$a = a_2 [x/y]$

$b = b_2 [z/y]$

$a_2 = 1$

$b_2 = -0,4$

$n = Q00$

LABCab 85

Name und Spektralbereich

R_m 561_770 Y_m 495_770

G_m 475_573 C_m 380_561

B_m 380_495 M_m 573_475

Ostwald-Optimalfarben (o), $Y_w = 88,6$

6 von maximalem (m) C_{AB} für Q00

in Buntwertdiagramm (A, B)

