

Input and output:

Colorimetric Offset Reflective System ORS20_95a
data for any colour:

u^* and number $no.$ = 00 .. 15

elementary hue text according to CIE R1-47:2009

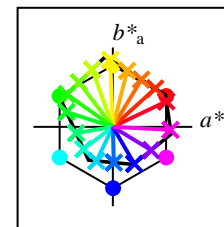
u^*16 hues $r00j$, $r25j$, ..., $b75r$

Eperimental evaluation of the relative whiteness w^*
and of the relative blackness n^* of the 16

RECS colour samples. Comparison with the achromatic
colours White W and Black N

ORS20_95a; adapted (a) CIELAB data

	u^*	$L^*=L_a^*$	a_a^*	b_a^*	$C_{ab,a}^*$	$h_{ab,a}^*$	d^*
$r00j$	47.06	67.41	32.12	74.67	25	$m84o$	
$r25j$	53.95	53.38	48.38	72.04	42	$o17y$	
$r50j$	63.6	35.87	59.45	69.43	59	$o42y$	
$r75j$	73.37	18.14	70.66	72.95	76	$o68y$	
$j00g$	85.24	-3.4	84.28	84.35	92	$o93y$	
$j25g$	78.53	-25.99	72.23	76.76	110	$y24l$	
$j50g$	68.25	-42.61	56.0	70.37	127	$y55l$	
$j75g$	58.73	-57.99	40.99	71.02	145	$y85l$	
$g00b$	55.66	-58.35	18.71	61.27	162	$l12c$	
$g25b$	58.18	-46.2	-7.82	46.86	190	$l45c$	
$g50b$	60.08	-37.02	-27.87	46.34	217	$l78c$	
$g75b$	55.21	-20.63	-42.98	47.67	244	$c16v$	
$b00r$	41.38	1.37	-45.05	45.07	272	$c58v$	
$b25r$	26.43	27.03	-46.5	53.78	300	$v03m$	
$b50r$	36.22	48.22	-29.42	56.48	329	$v54m$	
$b75r$	47.81	72.75	-3.76	72.85	357	$m10o$	



ORS20_95a; adapted (a) CIELAB data

Name	$L^*=L_a^*$	a_a^*	b_a^*	$C_{ab,a}^*$	$h_{ab,a}^*$
O_{Ma}	46.89	66.19	40.28	77.48	31
Y_{Ma}	88.66	-9.62	88.21	88.73	96
L_{Ma}	54.22	-65.29	33.87	73.56	153
C_{Ma}	61.43	-30.53	-42.04	51.96	234
V_{Ma}	25.93	25.95	-47.37	54.01	299
M_{Ma}	47.92	73.53	-9.02	74.08	353
N_{Ma}	20.41	0.0	0.0	0.0	0
W_{Ma}	94.64	0.0	0.0	0.0	0
R_{CIE}	39.92	58.74	27.99	65.07	25
J_{CIE}	81.26	-2.89	71.56	71.62	92
G_{CIE}	52.23	-42.42	13.6	44.55	162
B_{CIE}	30.57	1.41	-46.47	46.49	272

Evaluation of (mark only one of three possibilities):

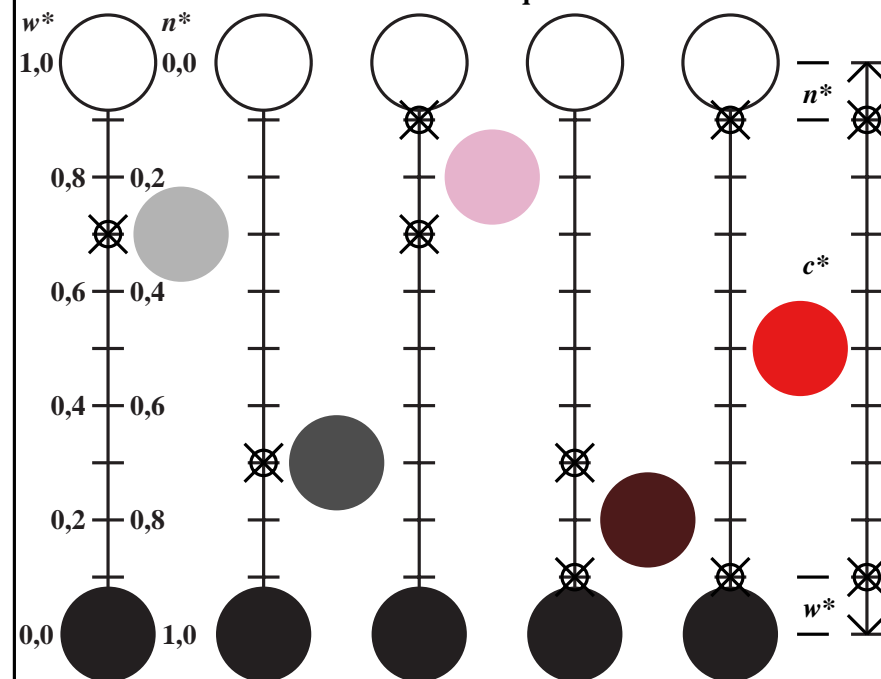
relative blackness n^* and relative whiteness w^*

relative blackness n^* and relative chroma c^*

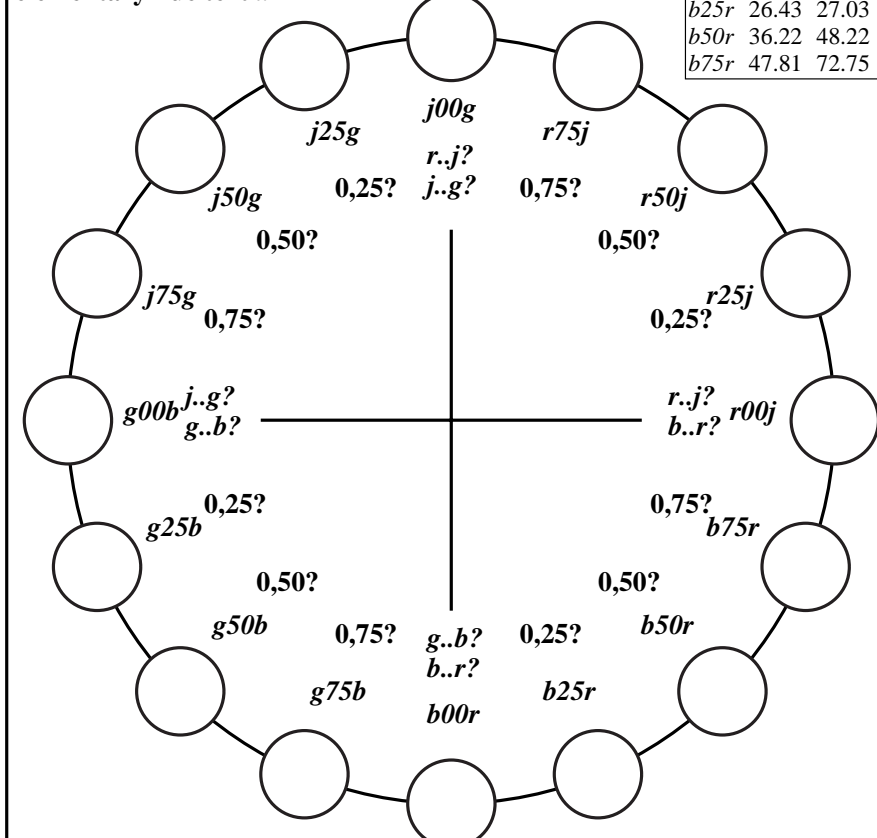
relative whiteness w^* and relative chroma c^*

example mark

$$\text{Ostwald equation: } n^* + w^* + c^* = 1$$



elementary hue text u^*



IE270-7N, 1, It is recommended to place the mask IE270-7X.PDF with 16 holes on top of the 16 colour samples of the RECS hue circle and to use the recommended form IE290-7X.PDF for the visual evaluation