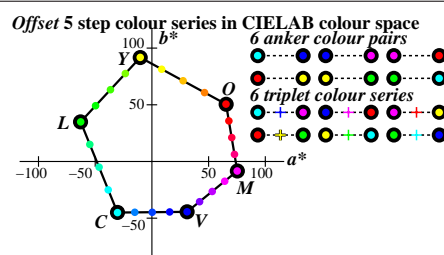


rgb_d input and LCh*_{da} output of Offset colours

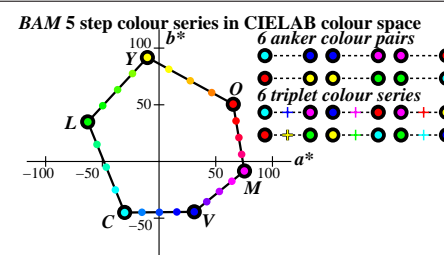
Device colour	rgb _d	LCh* _d
C=C _d cyan blue (cyan)	0 1 1	59, 54, 236
V=B _d violet blue (blue)	0 0 1	26, 54, 304
M=M _d magenta red (magenta)	1 0 1	48, 76, 353
O=R _d orange red (red)	1 0 0	48, 83, 37
Y=Y _d yellow	1 1 0	90, 92, 96
L=G _d leaf green (green)	0 1 0	51, 72, 150
N black	0 0 0	95, 0, 0
W white	1 1 1	18, 0, 0



AER90-1N

rgb_d input and LCh*_{da} output of BAM colours

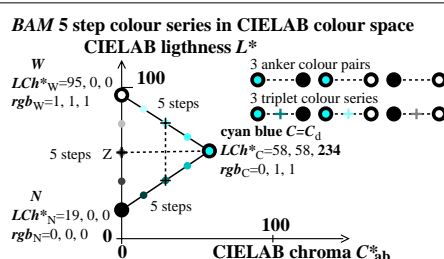
Device colour	rgb _d	LCh* _d
C=C _d cyan blue (cyan)	0 1 1	58, 58, 234
V=B _d violet blue (blue)	0 0 1	28, 52, 303
M=M _d magenta red (magenta)	1 0 1	47, 74, 351
O=R _d orange red (red)	1 0 0	51, 82, 38
Y=Y _d yellow	1 1 0	89, 90, 93
L=G _d leaf green (green)	0 1 0	49, 71, 150
N black	0 0 0	95, 0, 0
W white	1 1 1	19, 0, 0



AER91-1N

rgb_d input and LCh*_{da} output of BAM colours

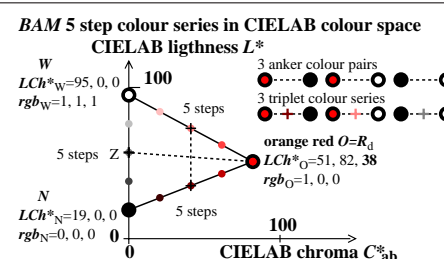
Device colour	rgb _d	LCh* _d
C=C _d cyan blue (cyan)	0 1 1	58, 58, 234
V=B _d violet blue (blue)	0 0 1	28, 52, 303
M=M _d magenta red (magenta)	1 0 1	47, 74, 351
O=R _d orange red (red)	1 0 0	51, 82, 38
Y=Y _d yellow	1 1 0	89, 90, 93
L=G _d leaf green (green)	0 1 0	49, 71, 150
N black	0 0 0	95, 0, 0
W white	1 1 1	19, 0, 0



AER90-3N

rgb_d input and LCh*_{da} output of BAM colours

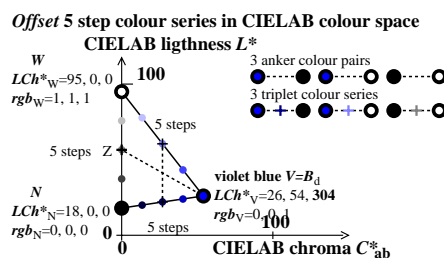
Device colour	rgb _d	LCh* _d
C=C _d cyan blue (cyan)	0 1 1	58, 58, 234
V=B _d violet blue (blue)	0 0 1	28, 52, 303
M=M _d magenta red (magenta)	1 0 1	47, 74, 351
O=R _d orange red (red)	1 0 0	51, 82, 38
Y=Y _d yellow	1 1 0	89, 90, 93
L=G _d leaf green (green)	0 1 0	49, 71, 150
N black	0 0 0	95, 0, 0
W white	1 1 1	19, 0, 0



AER91-3N

rgb_d input and LCh*_{da} output of Offset colours

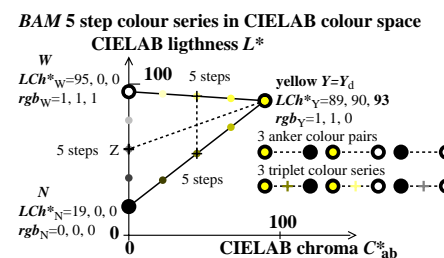
Device colour	rgb _d	LCh* _d
C=C _d cyan blue (cyan)	0 1 1	59, 54, 236
V=B _d violet blue (blue)	0 0 1	26, 54, 304
M=M _d magenta red (magenta)	1 0 1	48, 76, 353
O=R _d orange red (red)	1 0 0	48, 83, 37
Y=Y _d yellow	1 1 0	90, 92, 96
L=G _d leaf green (green)	0 1 0	51, 72, 150
N black	0 0 0	95, 0, 0
W white	1 1 1	18, 0, 0



AER90-5N

rgb_d input and LCh*_{da} output of BAM colours

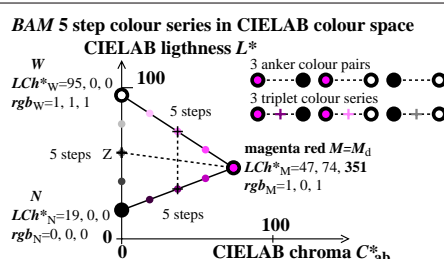
Device colour	rgb _d	LCh* _d
C=C _d cyan blue (cyan)	0 1 1	58, 58, 234
V=B _d violet blue (blue)	0 0 1	28, 52, 303
M=M _d magenta red (magenta)	1 0 1	47, 74, 351
O=R _d orange red (red)	1 0 0	51, 82, 38
Y=Y _d yellow	1 1 0	89, 90, 93
L=G _d leaf green (green)	0 1 0	49, 71, 150
N black	0 0 0	95, 0, 0
W white	1 1 1	19, 0, 0



AER91-5N

rgb_d input and LCh*_{da} output of BAM colours

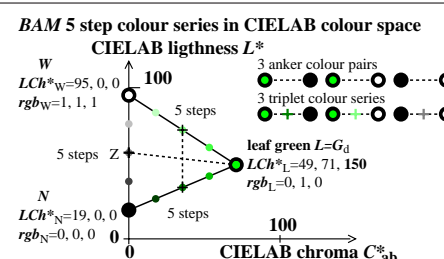
Device colour	rgb _d	LCh* _d
C=C _d cyan blue (cyan)	0 1 1	58, 58, 234
V=B _d violet blue (blue)	0 0 1	28, 52, 303
M=M _d magenta red (magenta)	1 0 1	47, 74, 351
O=R _d orange red (red)	1 0 0	51, 82, 38
Y=Y _d yellow	1 1 0	89, 90, 93
L=G _d leaf green (green)	0 1 0	49, 71, 150
N black	0 0 0	95, 0, 0
W white	1 1 1	19, 0, 0



AER90-7N

rgb_d input and LCh*_{da} output of BAM colours

Device colour	rgb _d	LCh* _d
C=C _d cyan blue (cyan)	0 1 1	58, 58, 234
V=B _d violet blue (blue)	0 0 1	28, 52, 303
M=M _d magenta red (magenta)	1 0 1	47, 74, 351
O=R _d orange red (red)	1 0 0	51, 82, 38
Y=Y _d yellow	1 1 0	89, 90, 93
L=G _d leaf green (green)	0 1 0	49, 71, 150
N black	0 0 0	95, 0, 0
W white	1 1 1	19, 0, 0



AER91-7N