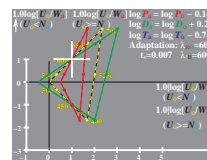
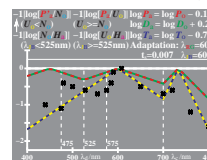
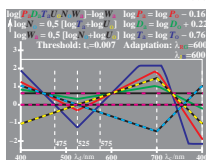
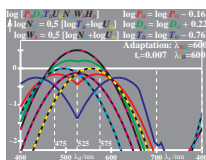
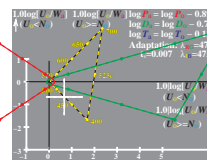
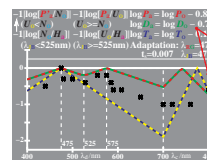
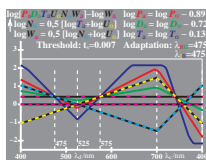
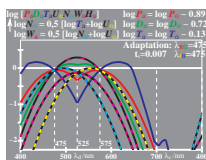
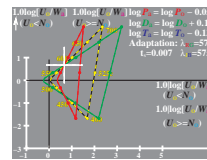
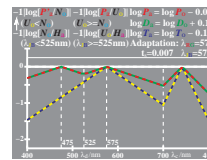
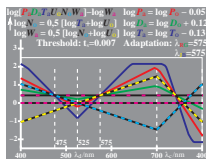
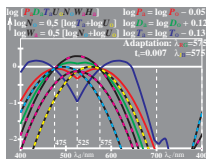
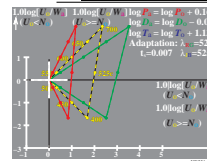
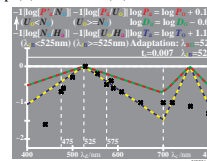
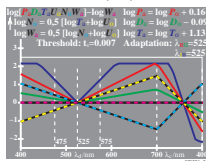
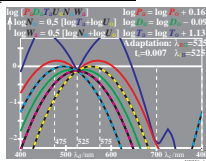


www.ps.bam.de/XE52/L52E00N1.PS.TXT; start output
N: No Output Linearization (OL) data in File (F), Startup (S) or Device (D)

See for similar files: <http://www.ps.bam.de/XE52/>
Technical information: <http://www.ps.bam.de> Version 2.1, io=1.1



BAM-test chart no. XE52; colour vision and adaptation
Logarithmic cone sensitivity and ratios or differences

input: cmy0* setcmykcolor
output: no change compared to input

BAM registration: 20061001-XE52/L52E00N1.PS.TXT
application for measurement of printer or monitor systems

BAM material: code=tha4ta