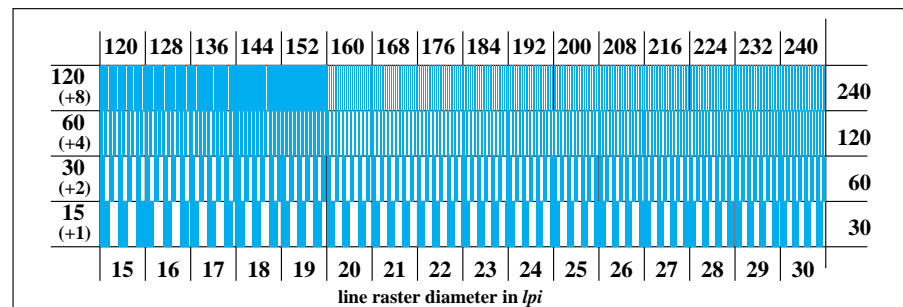
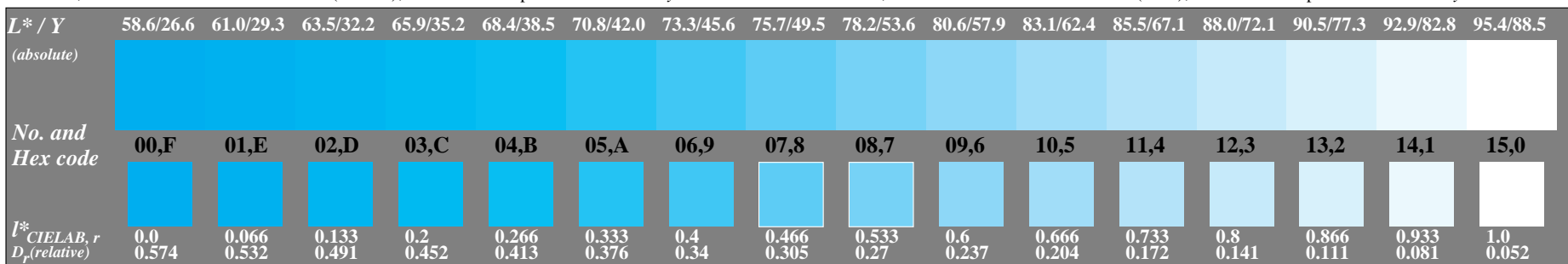


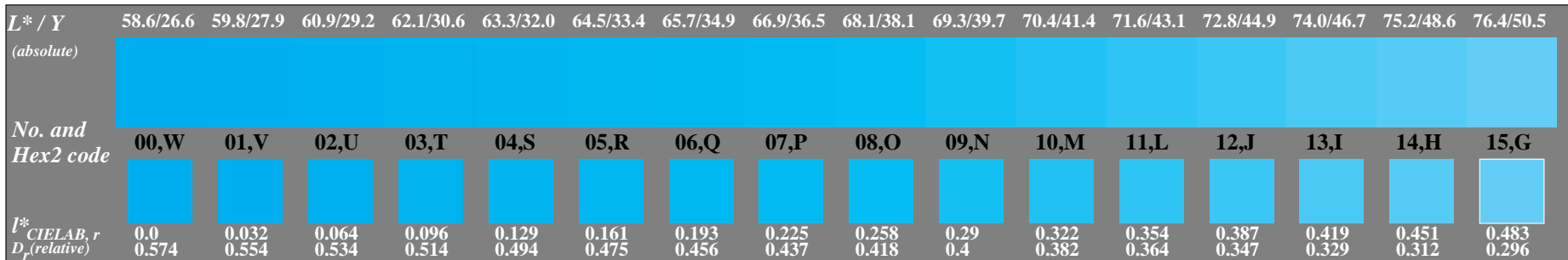
ME060-2, Picture C5: Line raster under 45° (or 135°); Use of the PS operator *n000* setcmykcolor*



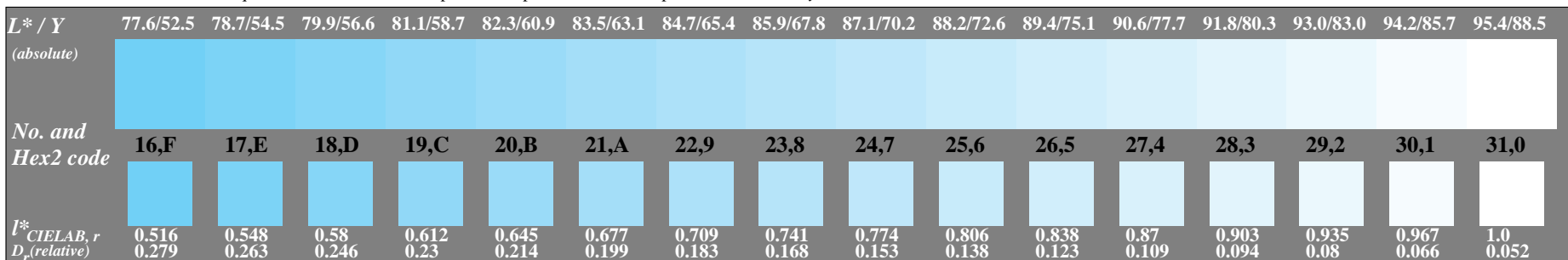
ME061-1, Picture C6: Line raster under 90° (or 0°); Use of the PS operator *n000* setcmykcolor*



ME060-3, Picture C3: 16 visual equidistant ΔEab^* -colour steps; Use of the PS operator *n000* setcmykcolor*



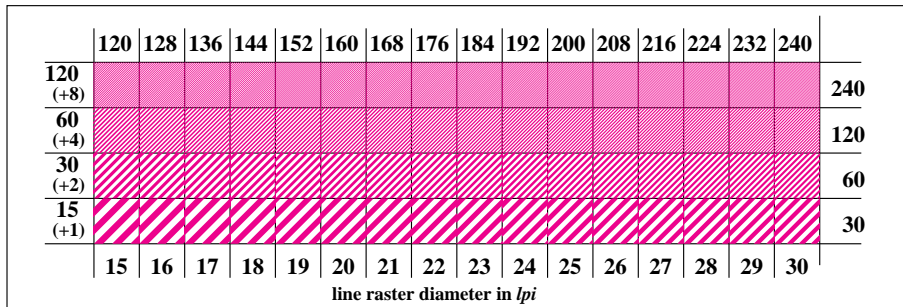
ME060-5, Picture 2: 32 visual equidistant ΔEab^* -colour steps, dark steps; Use of the PS operator *n000* setcmykcolor*



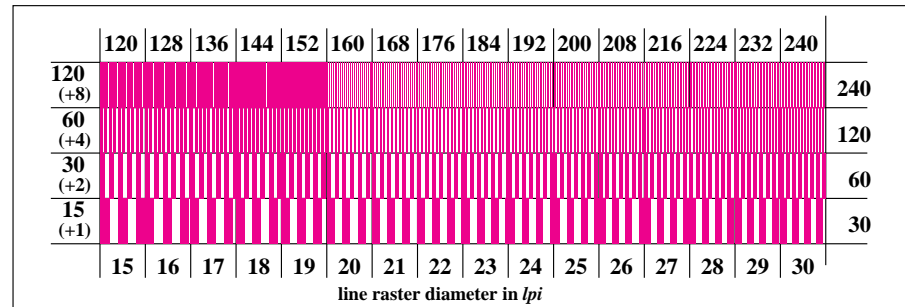
ME060-7, Picture 3: 32 visual equidistant ΔEab^* -colour steps, light steps; Use of the PS operator *n000* setcmykcolor*

ME06: Modification of chromatic CEN CSH 99013-test chart no. 3C
Test chart line raster 0 and 45 degree; 16 and 32 step colour series

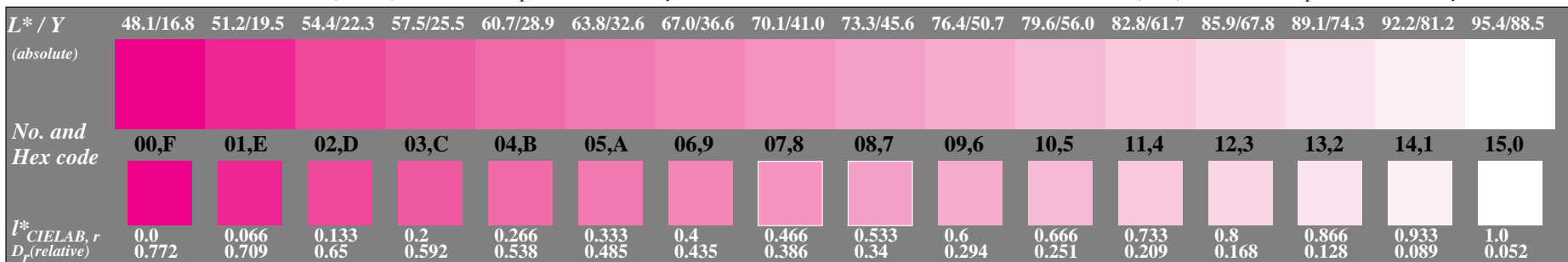
input: *n000* setcmykcolor*
output: *n000* setcmykcolor*



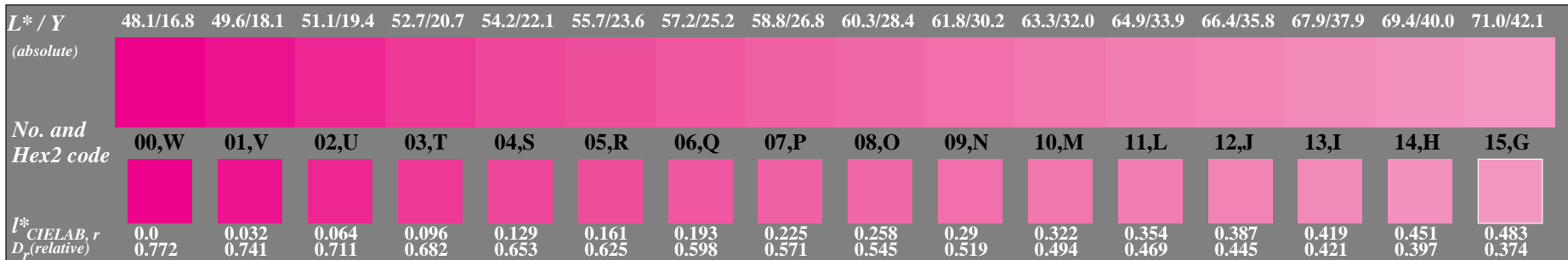
ME060-2, Picture C5: Line raster under 45° (or 135°); Use of the PS operator *0n00* setcmykcolor*



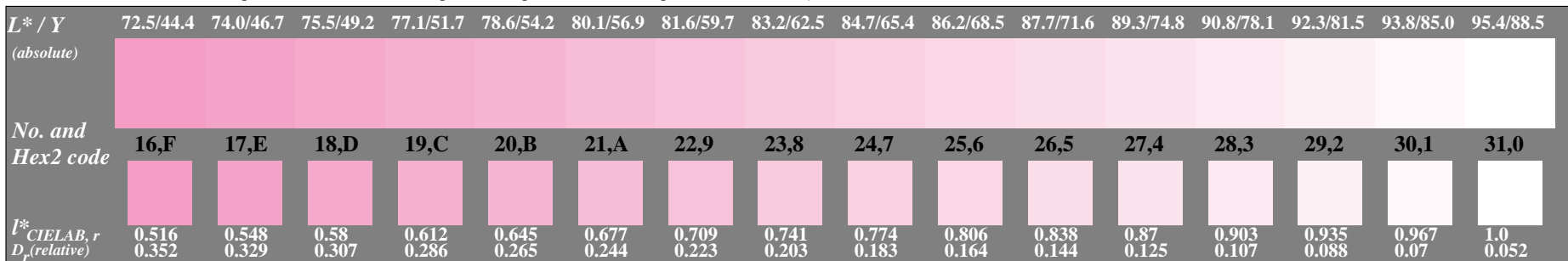
ME061-1, Picture C6: Line raster under 90° (or 0°); Use of the PS operator *0n00* setcmykcolor*



ME060-3, Picture C3: 16 visual equidistant ΔE_{ab}^* -colour steps; Use of the PS operator *0n00* setcmykcolor*



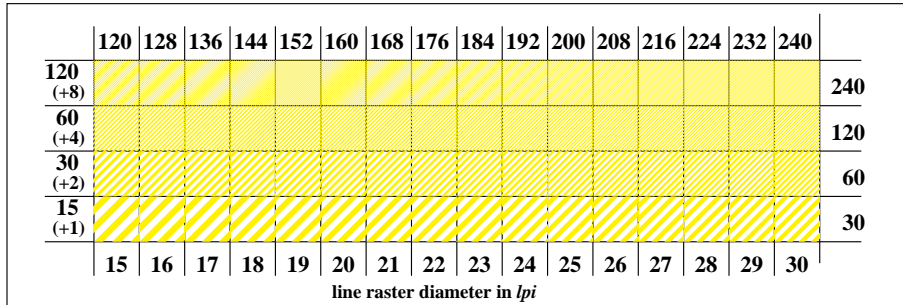
ME060-5, Picture 2: 32 visual equidistant ΔE_{ab}^* -colour steps, light steps; Use of the PS operator *0n00* setcmykcolor*



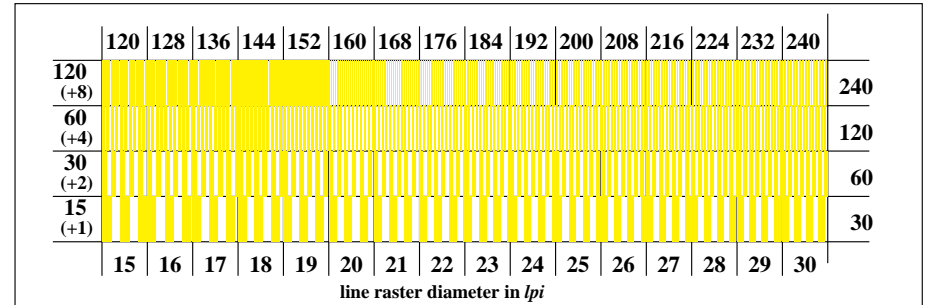
ME060-7, Picture 3: 32 visual equidistant ΔE_{ab}^* -colour steps, light steps; Use of the PS operator *0n00* setcmykcolor*

ME06: Modification of chromatic CEN CSH 99013-test chart no. 3M
Test chart line raster 0 and 45 degree; 16 and 32 step colour series

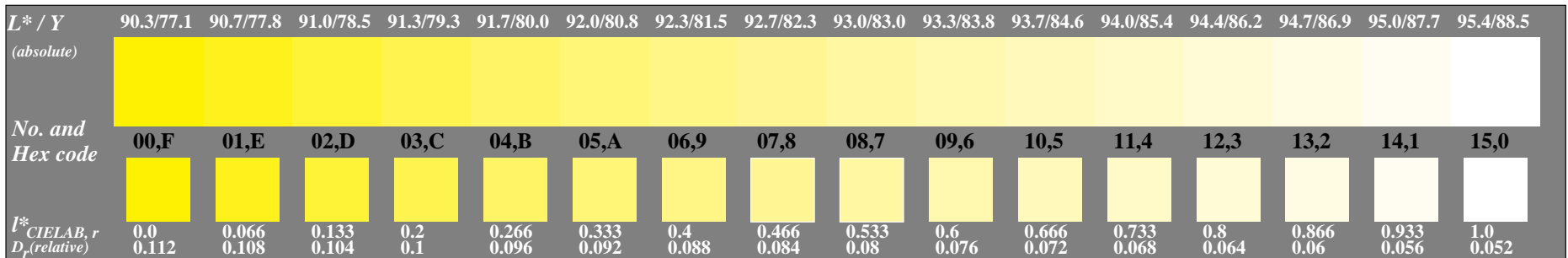
input: *0n00* setcmykcolor*
output: *0n00* setcmykcolor*



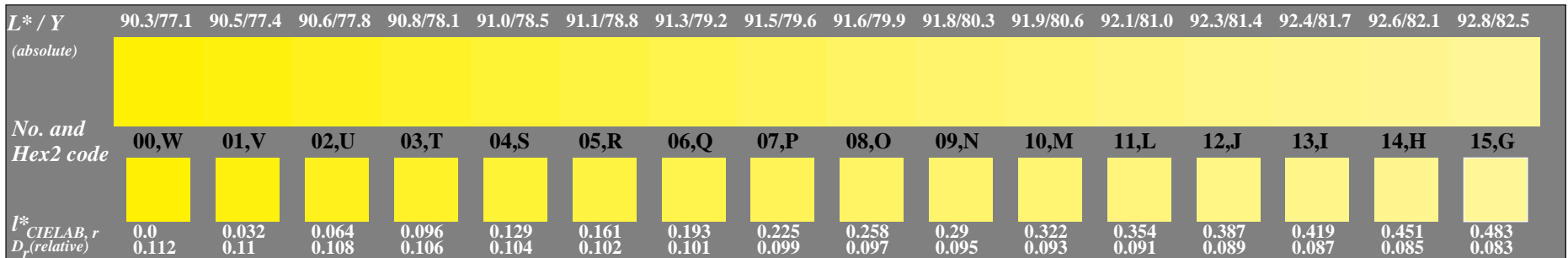
ME060-2, Picture C5: Line raster under 45° (or 135°); Use of the PS operator 00n0* setcmykcolor



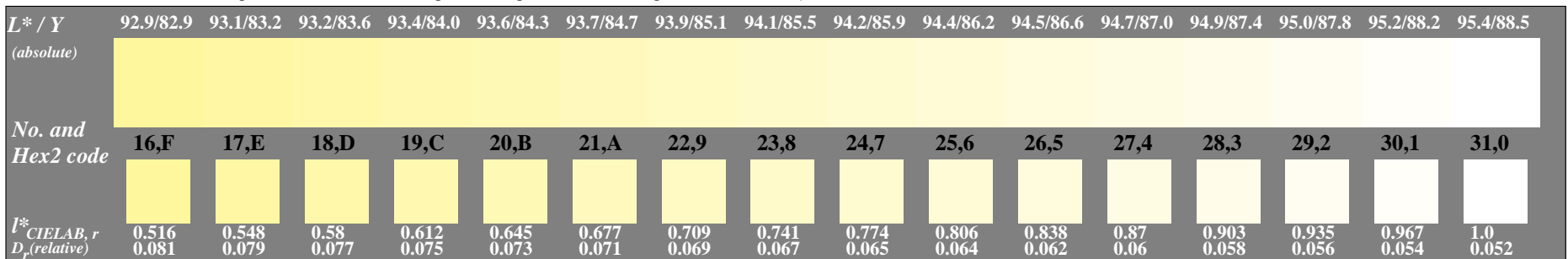
ME061-1, Picture C6: Line raster under 90° (or 0°); Use of the PS operator 00n0* setcmykcolor



ME060-3, Picture C3: 16 visual equidistant ΔE_{ab}^* -colour steps; Use of the PS operator 00n0* setcmykcolor




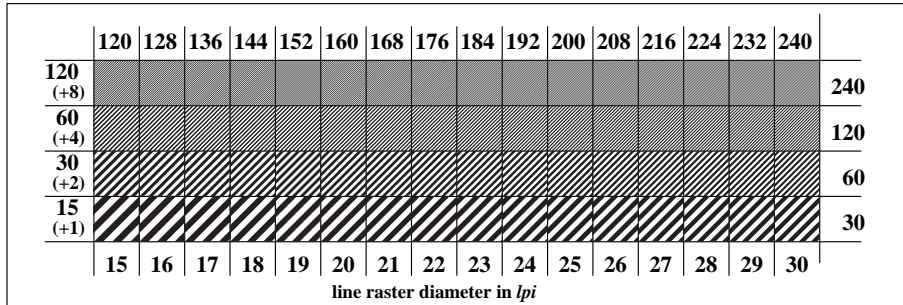
ME060-5, Picture 2: 32 visual equidistant ΔE_{ab}^* -colour steps, dark steps; Use of the PS operator 00n0* setcmykcolor



ME060-7, Picture 3: 32 visual equidistant ΔE_{ab}^* -colour steps, light steps; Use of the PS operator 00n0* setcmykcolor

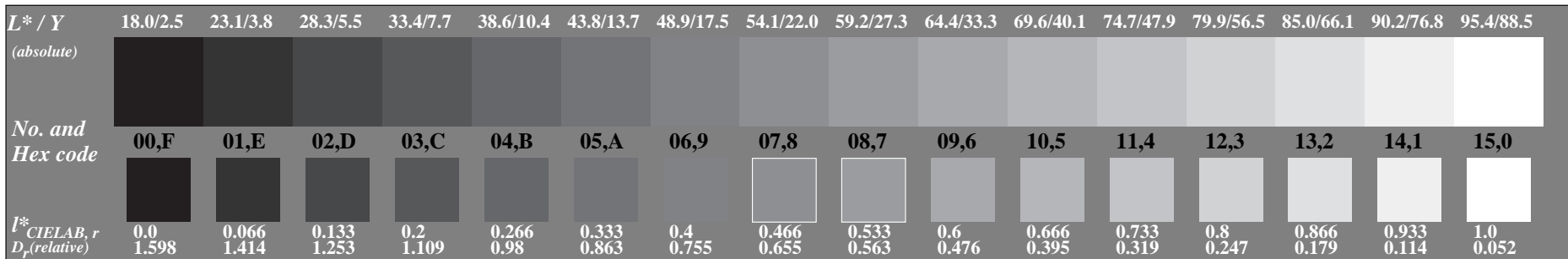
ME06: Modification of chromatic CEN CSH 99013-test chart no. 3Y
Test chart line raster 0 and 45 degree; 16 and 32 step colour series

input: 00n0* setcmykcolor
output: 00n0* setcmykcolor

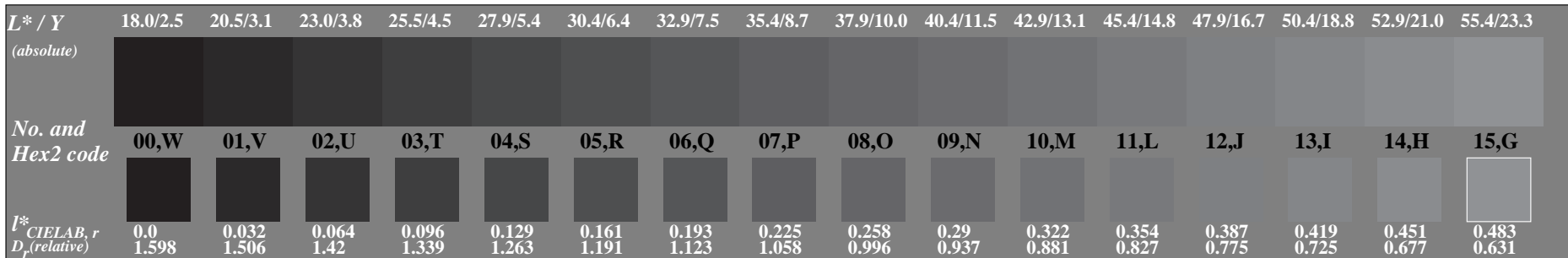


ME060-2, Picture C5: Line raster under 45° (or 135°); Use of the PS operator 000n* setcmykcolor

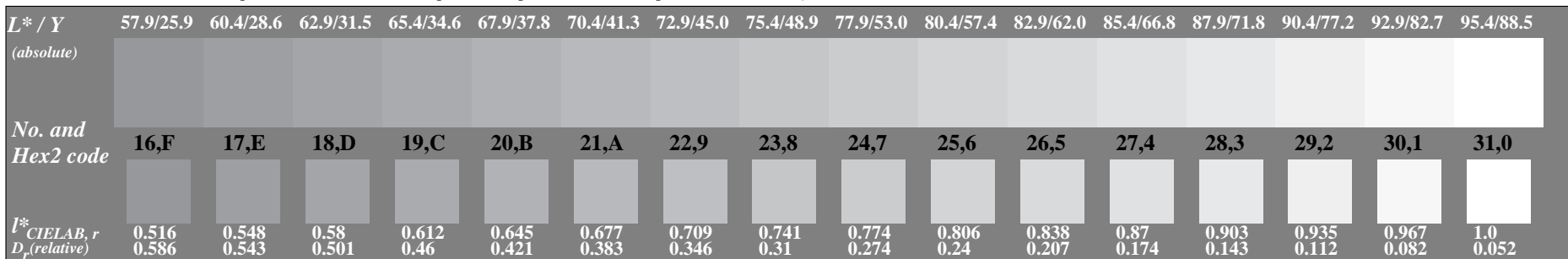
ME061-1, Picture C6: Line raster under 90° (or 0°); Use of the PS operator 000n* setcmykcolor



ME060-3, Picture C3: 16 visual equidistant ΔE_{ab}^* -colour steps; Use of the PS operator 000n* setcmykcolor



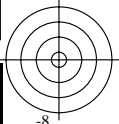
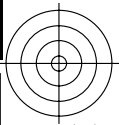
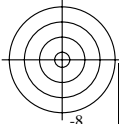
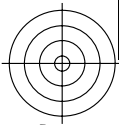
ME060-5, Picture 2: 32 visual equidistant ΔE_{ab}^* -colour steps, dark steps; Use of the PS operator 000n* setcmykcolor

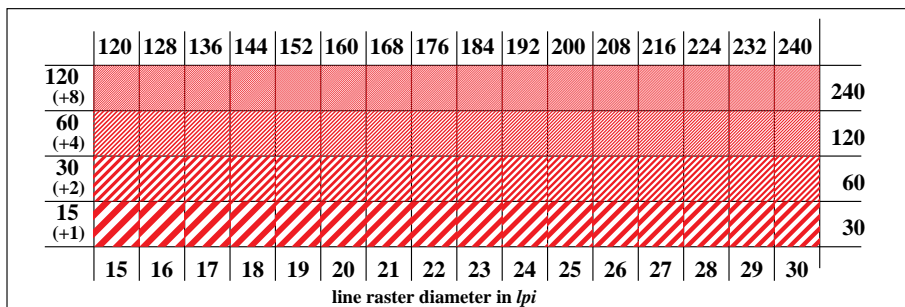


ME060-7, Picture 3: 32 visual equidistant ΔE_{ab}^* -colour steps, light steps; Use of the PS operator 000n* setcmykcolor

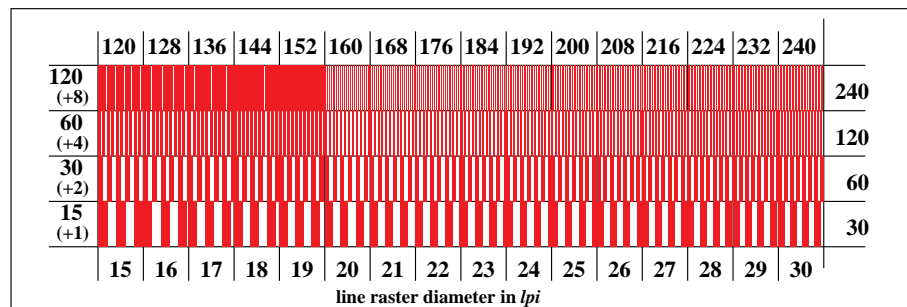
ME06: Modification of chromatic CEN CSH 99013-test chart no. 3N
Test chart line raster 0 and 45 degree; 16 and 32 step colour series

input: 000n* setcmykcolor
output: 000n* setcmykcolor

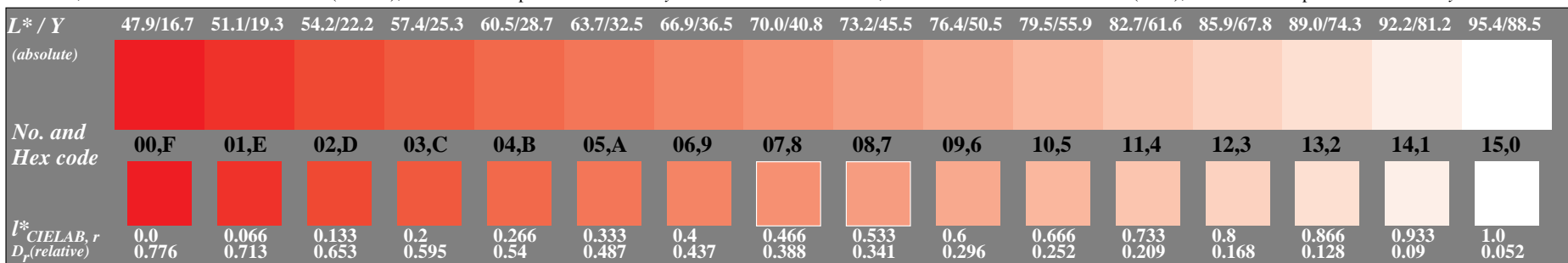




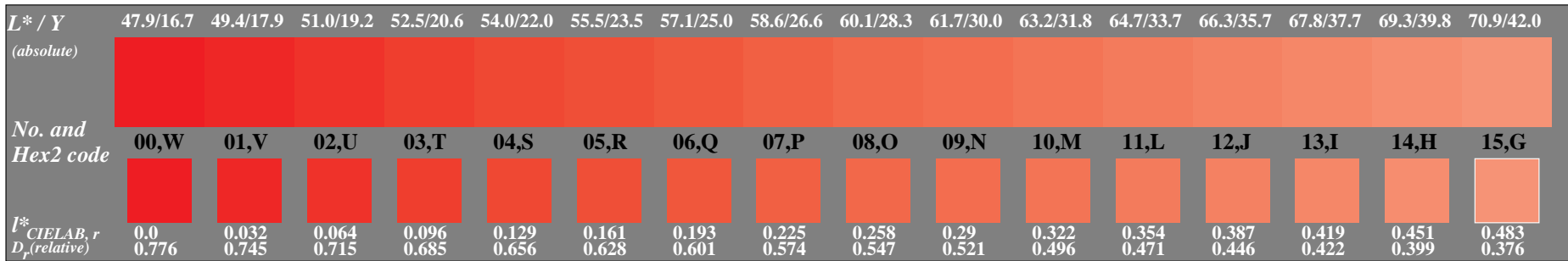
ME060-2, Picture C5: Line raster under 45° (or 135°); Use of the PS operator *Onn0* setcmykcolor*



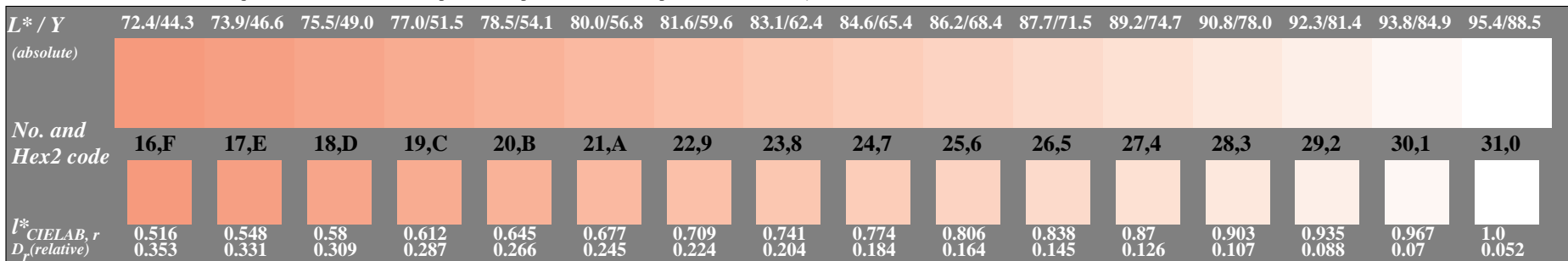
ME061-1, Picture C6: Line raster under 90° (or 0°); Use of the PS operator *Onn0* setcmykcolor*



ME060-3, Picture C3: 16 visual equidistant ΔE_{ab}^* -colour steps; Use of the PS operator *Onn0* setcmykcolor*



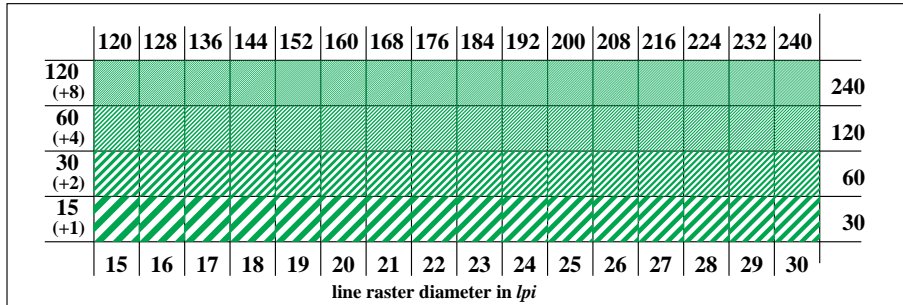
ME060-5, Picture 2: 32 visual equidistant ΔE_{ab}^* -colour steps, dark steps; Use of the PS operator *Onn0* setcmykcolor*



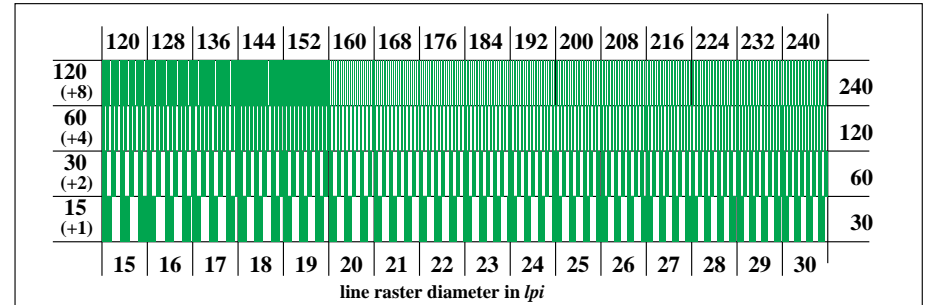
ME060-7, Picture 3: 32 visual equidistant ΔE_{ab}^* -colour steps, light steps; Use of the PS operator *Onn0* setcmykcolor*

ME06: Modification of chromatic CEN CSH 99013-test chart no. 30
Test chart line raster 0 and 45 degree; 16 and 32 step colour series

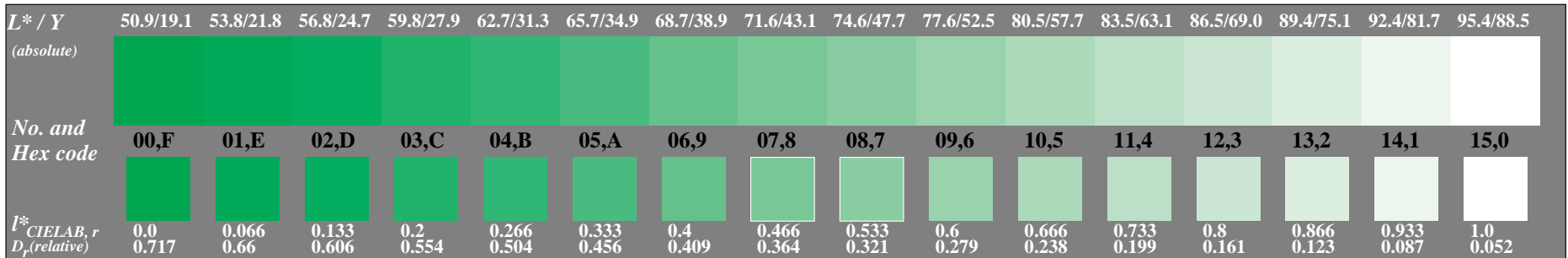
input: *Onn0* setcmykcolor*
output: *Onn0* setcmykcolor*



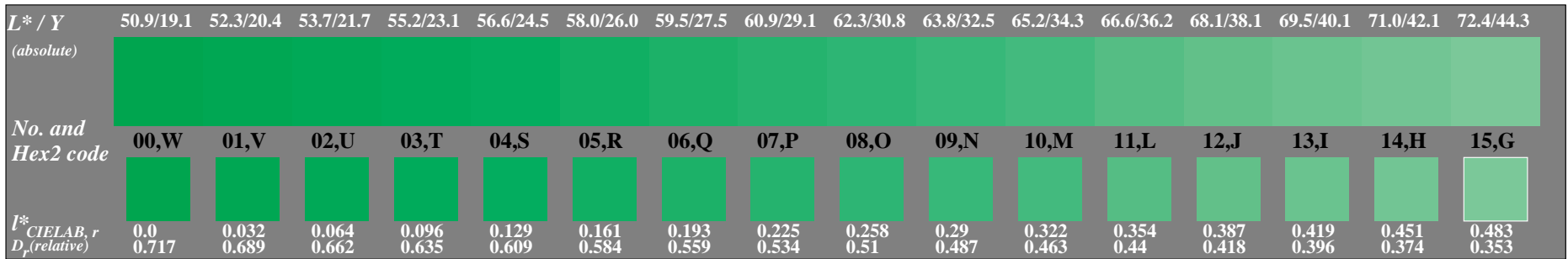
ME060-2, Picture C5: Line raster under 45° (or 135°); Use of the PS operator $n0n0^*$ setcmykcolor



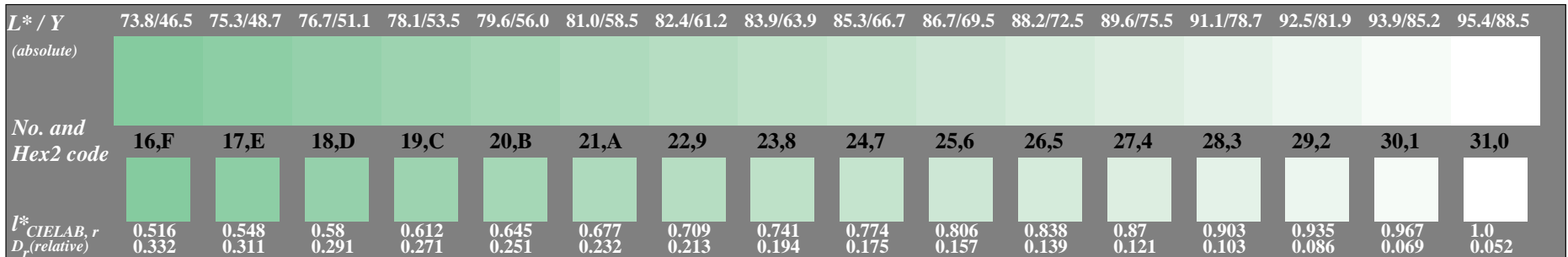
ME061-1, Picture C6: Line raster under 90° (or 0°); Use of the PS operator $n0n0^*$ setcmykcolor



ME060-3, Picture C3: 16 visual equidistant ΔE_{ab}^* -colour steps; Use of the PS operator $n0n0^*$ setcmykcolor



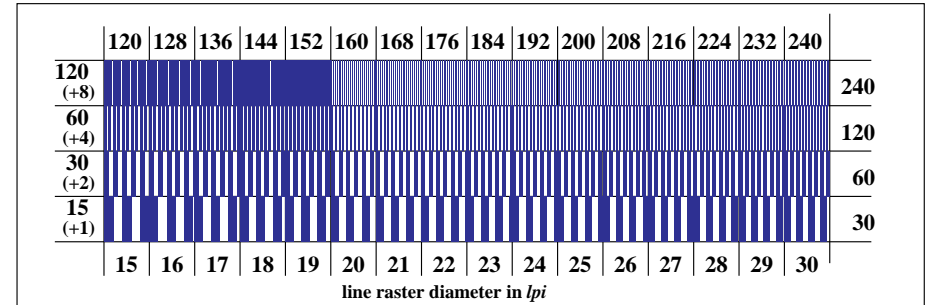
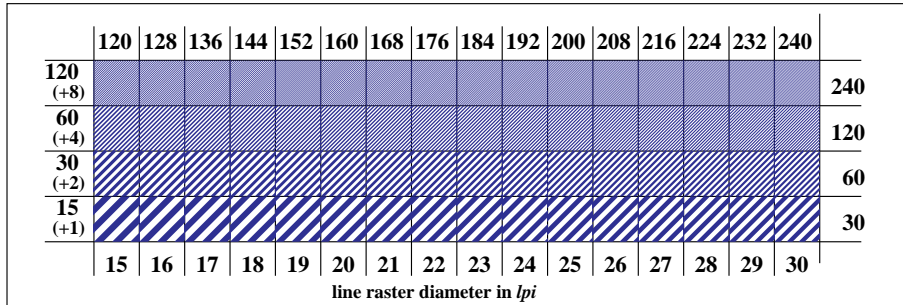
ME060-5, Picture 2: 32 visual equidistant ΔE_{ab}^* -colour steps, light steps; Use of the PS operator $n0n0^*$ setcmykcolor



ME060-7, Picture 3: 32 visual equidistant ΔE_{ab}^* -colour steps, light steps; Use of the PS operator $n0n0^*$ setcmykcolor

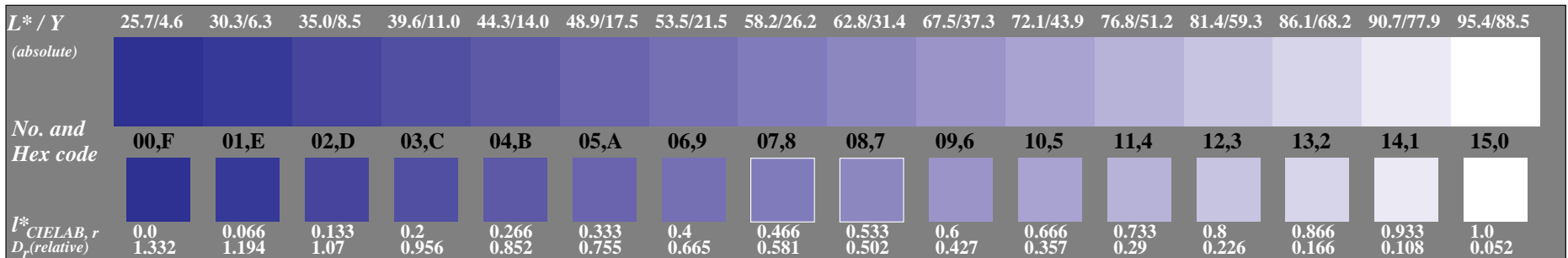
ME06: Modification of chromatic CEN CSH 99013-test chart no. 3L
Test chart line raster 0 and 45 degree; 16 and 32 step colour series

input: $n0n0^*$ setcmykcolor
output: $n0n0^*$ setcmykcolor

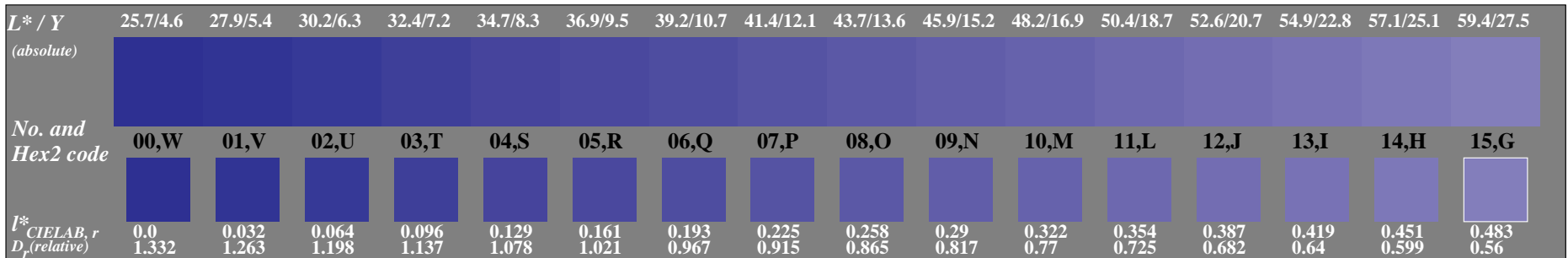


ME060-2, Picture C5: Line raster under 45° (or 135°); Use of the PS operator *nn00* setcmykcolor*

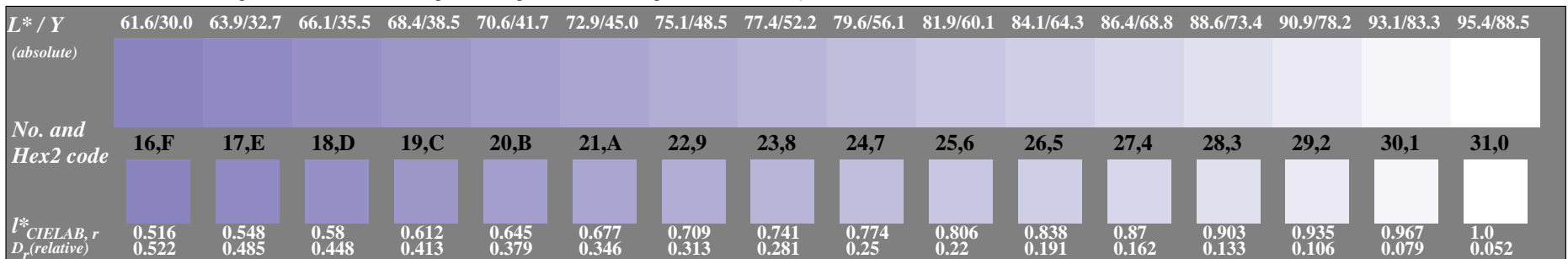
ME061-1, Picture C6: Line raster under 90° (or 0°); Use of the PS operator *nn00* setcmykcolor*



ME060-3, Picture C3: 16 visual equidistant ΔE_{ab}^* -colour steps; Use of the PS operator *nn00* setcmykcolor*



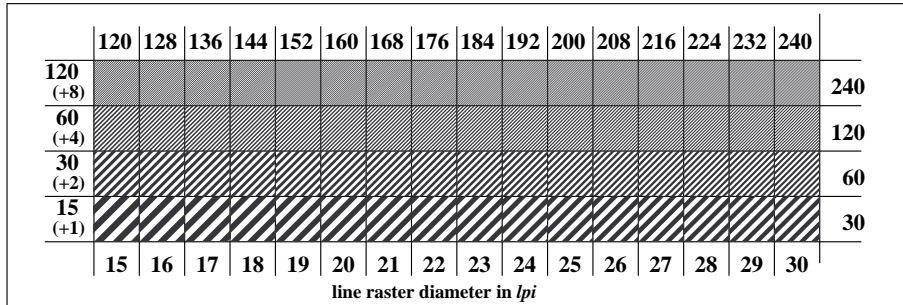
ME060-5, Picture 2: 32 visual equidistant ΔE_{ab}^* -colour steps, dark steps; Use of the PS operator *nn00* setcmykcolor*



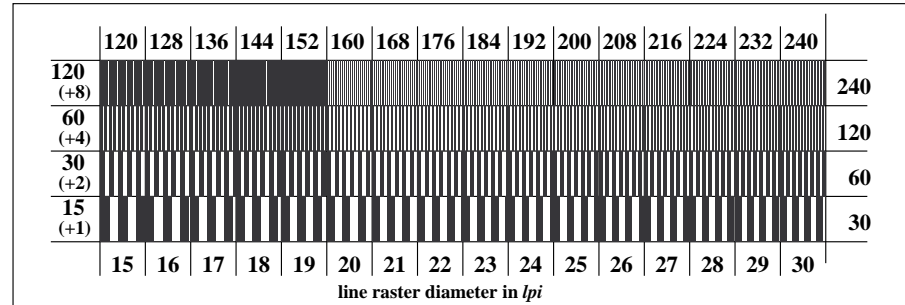
ME060-7, Picture 3: 32 visual equidistant ΔE_{ab}^* -colour steps, light steps; Use of the PS operator *nn00* setcmykcolor*

ME06: Modification of chromatic CEN CSH 99013-test chart no. 3V
Test chart line raster 0 and 45 degree; 16 and 32 step colour series

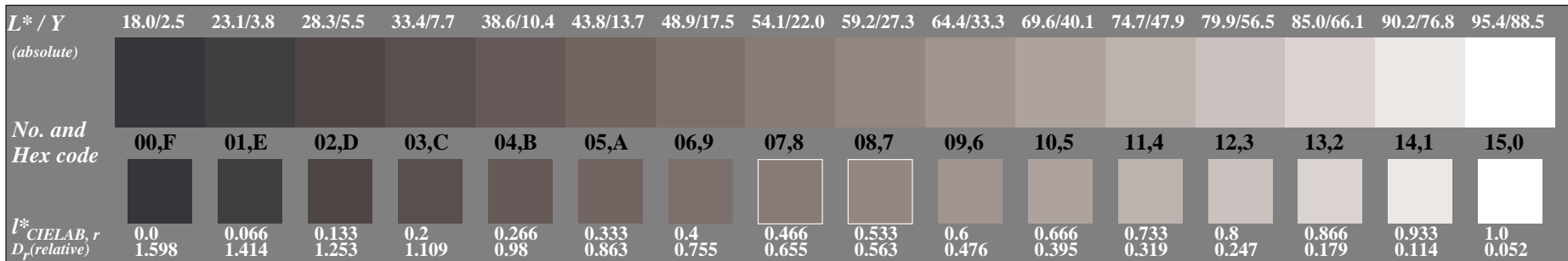
input: *nn00* setcmykcolor*
output: *nn00* setcmykcolor*



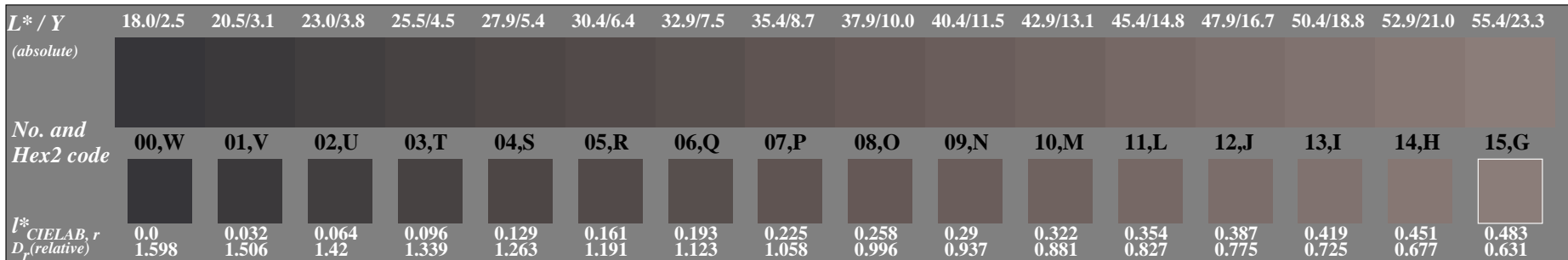
ME060-2, Picture C5: Line raster under 45° (or 135°); Use of the PS operator *nnn0* setcmykcolor*



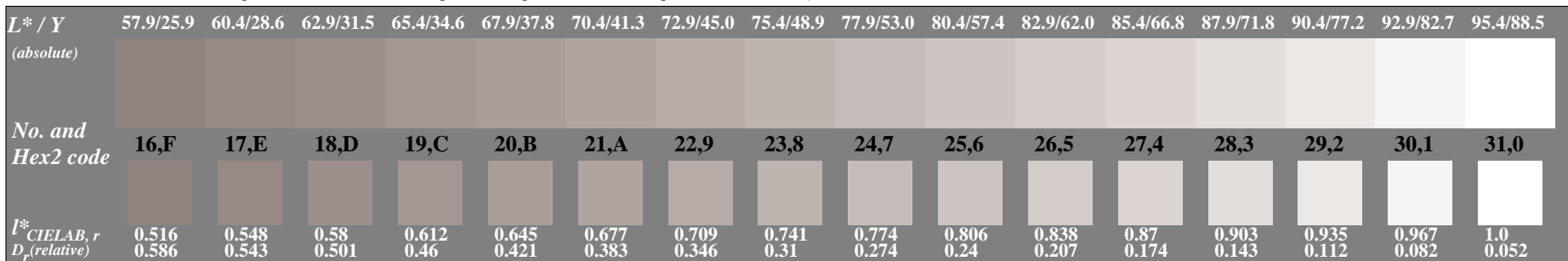
ME061-1, Picture C6: Line raster under 90° (or 0°); Use of the PS operator *nnn0* setcmykcolor*



ME060-3, Picture C3: 16 visual equidistant ΔE_{ab}^* -colour steps; Use of the PS operator *nnn0* setcmykcolor*



ME060-5, Picture 2: 32 visual equidistant ΔE_{ab}^* -colour steps, light steps; Use of the PS operator *nnn0* setcmykcolor*



ME060-7, Picture 3: 32 visual equidistant ΔE_{ab}^* -colour steps, light steps; Use of the PS operator *nnn0* setcmykcolor*

ME06: Modification of chromatic CEN CSH 99013-test chart no. 3CMY
Test chart line raster 0 and 45 degree; 16 and 32 step colour series

input: *nnn0* setcmykcolor*
output: *nnn0* setcmykcolor*