
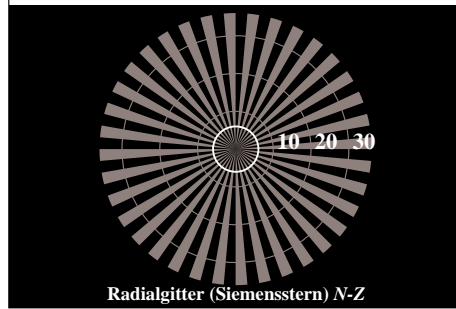


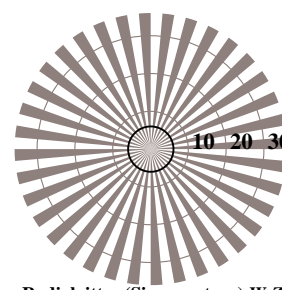
Radialgitter (Siemensstern) N-W



Radialgitter (Siemensstern) W-N



Radialgitter (Siemensstern) N-Z



Radialgitter (Siemensstern) W-Z

Bild C1: Radialgitter (Siemenssterne) N-W, W-N, N-Z und W-Z; PS-Operator: *nnn0*lin 1.0 exp setcmykcolor*

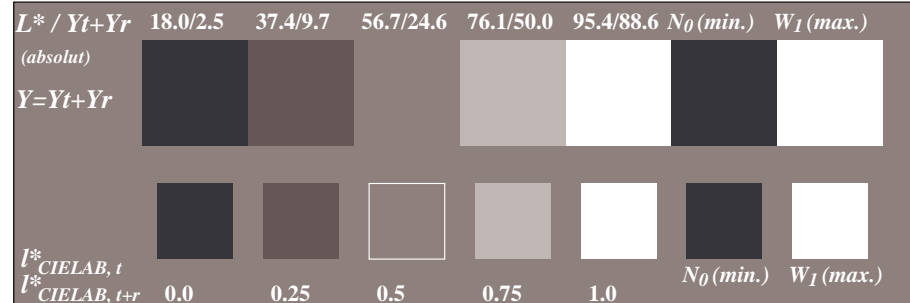


Bild C2: 5 visuell gleichabständige L^* -Graustufen + N_0 + W_I ; PS-Operator: *nnn0*lin 1.0 exp setcmykcolor*

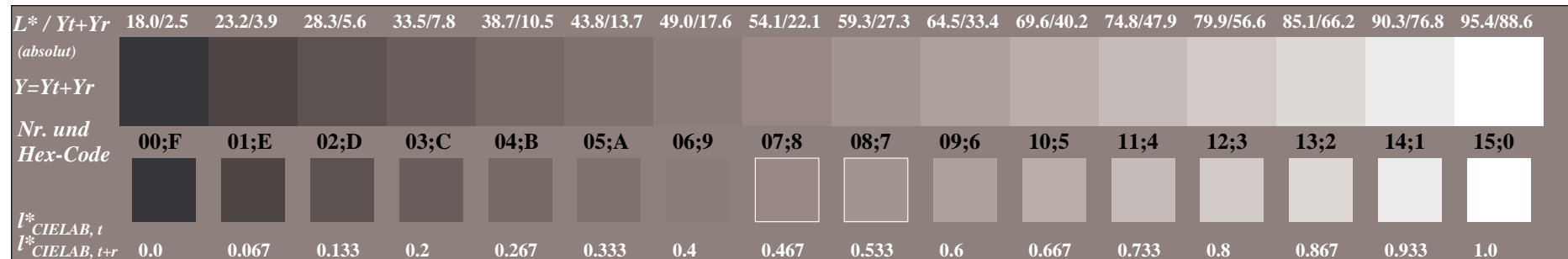


















































Bild C3: 16 visuell gleichabständige L^* -Graustufen; PS-Operator: *nnn0*lin 1.0 exp setcmykcolor*

ISO/IEC-Prüfvorlage Nr. 3A nach

ISO/IEC 15775 und
DIS ISO/IEC 19839-X;

input: *nnn0*lin 1.0 exp setcmykcolor*
output: *Startup (S) data dependend*

<i>Umfeldstufe</i>	0									1	<i>Ringstufe</i>	0-1
<i>Hex-Code</i>	7									8	<i>Hex-Code</i>	7-8
	E									F		E-F
	2									0		2-0
	8									6		8-6
	F									D		F-D

Landoltringe W-N

Code: Umfeld-Ring

Bild C4: Landoltringe W-N; PS-Operator: *nnn0*lin 1.0 exp setcmykcolor*

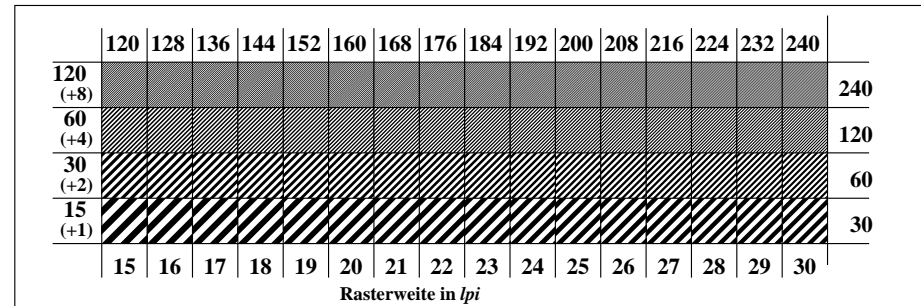


Bild C5: Linienraster unter 45° (oder 135°); PS-Operator: *nnn0*lin 1.0 exp setcmykcolor*

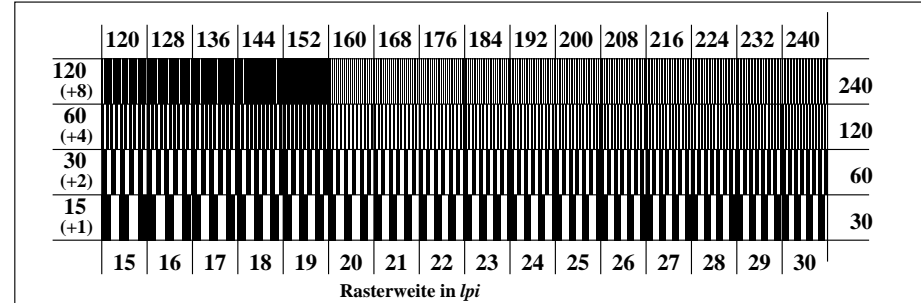


Bild C6: Linienraster unter 90° (oder 0°); PS-Operator: *nnn0*lin 1.0 exp setcmykcolor*