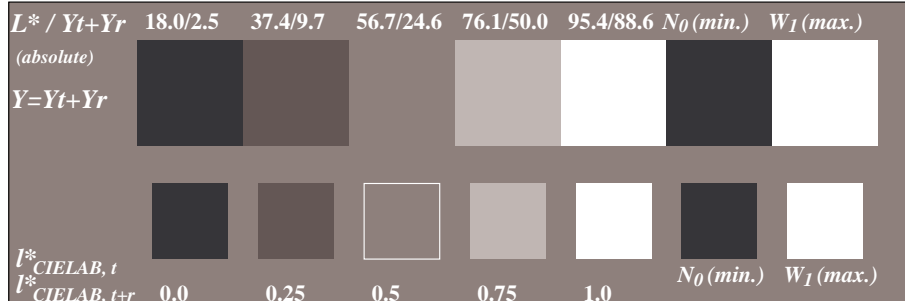
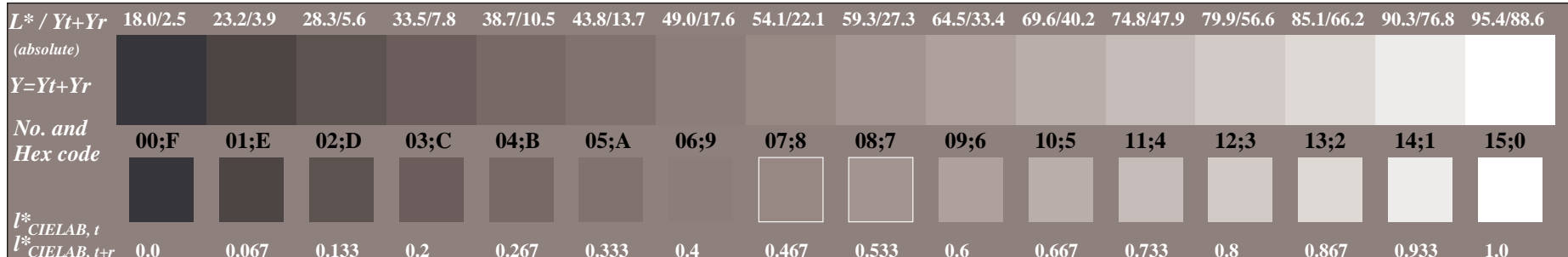




Picture C1: Radial gratings (Siemens-stars) N-W, W-N, N-Z and W-Z; PS oper.: *nnn0\*lin 1.0 exp setcmykcolor*



Picture C2: 5 visual equidistant L\*-grey steps + N0 + W1; PS operator: *nnn0\*lin 1.0 exp setcmykcolor*

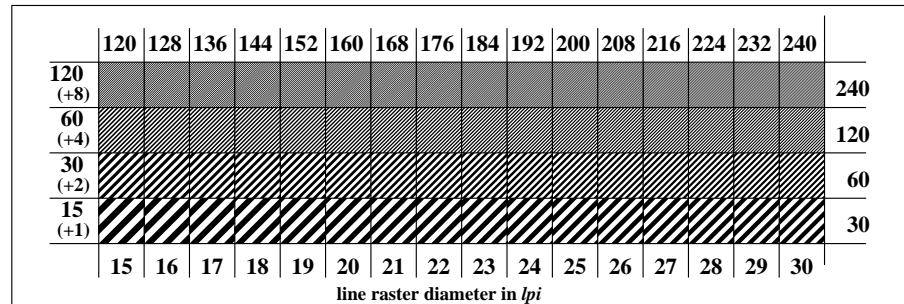


Picture C3: 16 visual equidistant L\*-grey steps; PS operator: *nnn0\*lin 1.0 exp setcmykcolor*


ISO/IEC-test chart no. 3D according to ISO/IEC 15775 and DIS ISO/IEC 19839-X; input: *nnn0\*lin 1.0 exp setcmykcolor*  
output: *Startup (S) data dependend*



Picture C4: Landolt-rings W-N; PS operator: *nnn0\*lin 1.0 exp setcmykcolor*



Picture C5: Line raster under 45° (or 135°); PS operator: *nnn0\*lin 1.0 exp setcmykcolor*



Picture C6: Line raster under 90° (or 0°); PS operator: *nnn0\*lin 1.0 exp setcmykcolor*