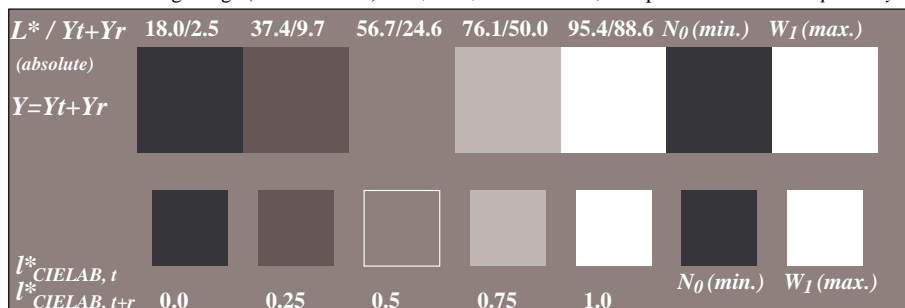
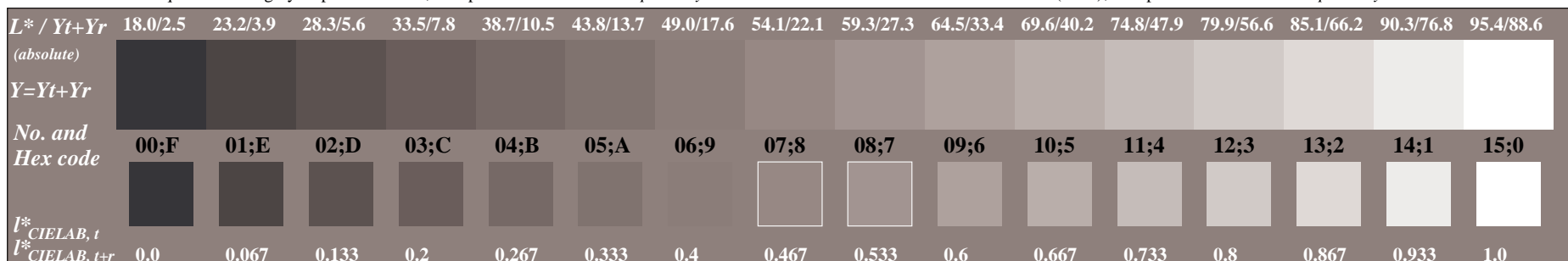




Picture C1: Radial gratings (Siemens-stars) N-W, W-N, N-Z and W-Z; PS oper.: *nnn0*lin 1.0 exp setcmykcolor*

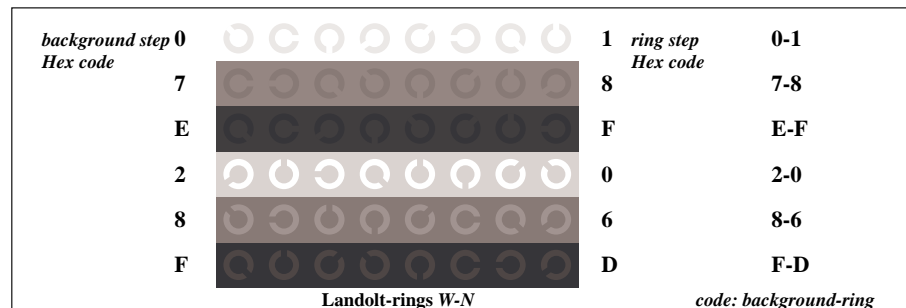


Picture C2: 5 visual equidistant L^* -grey steps + N_0 + W_1 ; PS operator: *nnn0*lin 1.0 exp setcmykcolor*

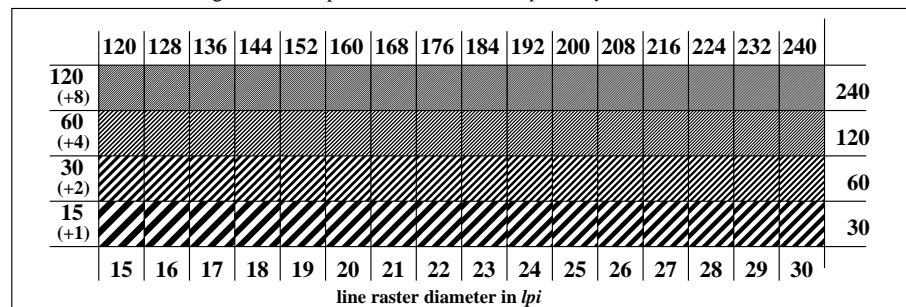


Picture C3: 16 visual equidistant L^* -grey steps; PS operator: *nnn0*lin 1.0 exp setcmykcolor*


ISO/IEC-test chart no. 3A according to ISO/IEC 15775 and input: *nnn0*lin 1.0 exp setcmykcolor*
DIS ISO/IEC 19839-X; output: *Startup (S) data dependend*



Picture C4: Landolt-rings W-N; PS operator: *nnn0*lin 1.0 exp setcmykcolor*



Picture C5: Line raster under 45° (or 135°); PS operator: *nnn0*lin 1.0 exp setcmykcolor*



Picture C6: Line raster under 90° (or 0°); PS operator: *nnn0*lin 1.0 exp setcmykcolor*