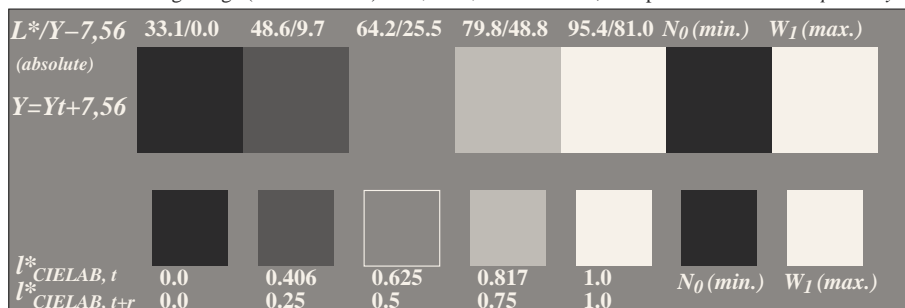
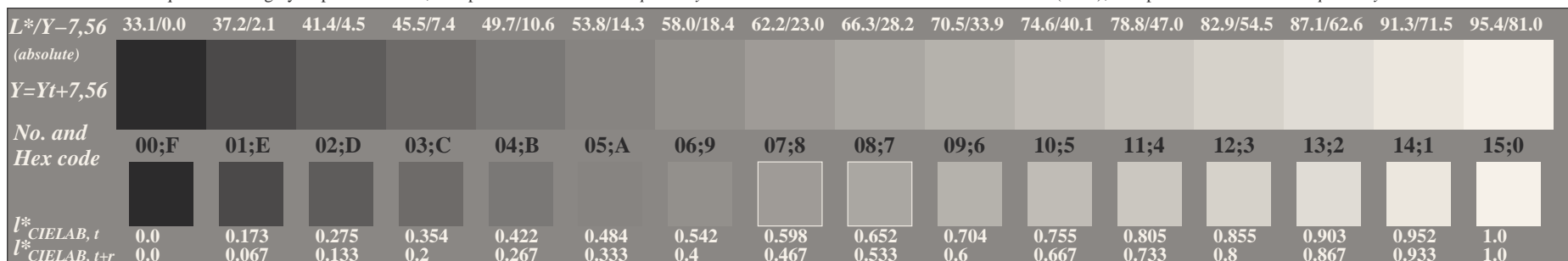




Picture C1: Radial gratings (Siemens-stars) N-W, W-N, N-Z and W-Z; PS oper.: 000n*lin 1.0 exp setcmykcolor




Picture C2: 5 visual equidistant L^* -grey steps + N_0 + W_I ; PS operator: 000n*lin 1.0 exp setcmykcolor

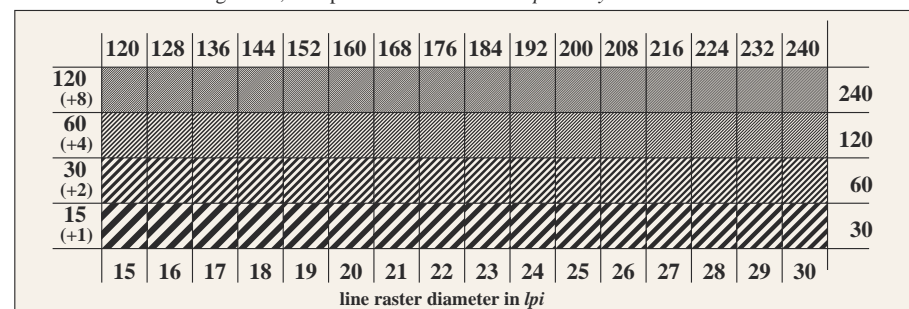


Picture C3: 16 visual equidistant L^* -grey steps; PS operator: 000n*lin 1.0 exp setcmykcolor

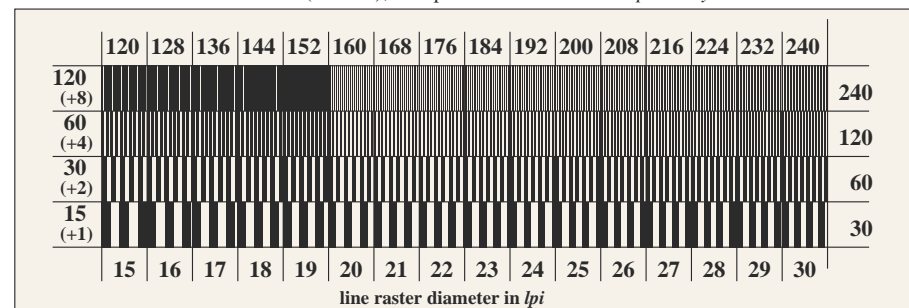
ISO/IEC-test chart no. 3D according to ISO/IEC 15775 and DIS ISO/IEC 19839-X; input: 000n*lin 1.0 exp setcmykcolor
output: LAB* setcolor



Picture C4: Landolt-rings W-N; PS operator: 000n*lin 1.0 exp setcmykcolor



Picture C5: Line raster under 45° (or 135°); PS operator: 000n*lin 1.0 exp setcmykcolor



Picture C6: Line raster under 90° (or 0°); PS operator: 000n*lin 1.0 exp setcmykcolor