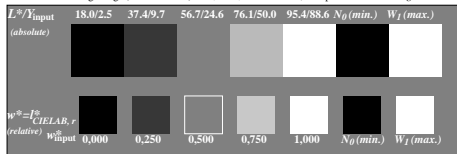
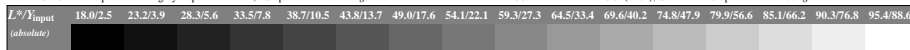


Picture C1: Radial gratings (Siemens-stars) N-W, W-N, N-Z and W-Z; PS operator: www\* setrgbcolor

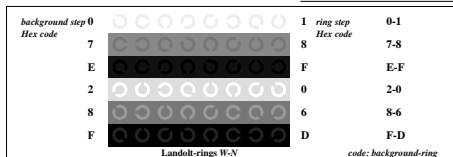


Picture C2: 5 visual equidistant  $L^*$ -gray steps +  $N0$  +  $W1$ ; PS operator: www\* setrgbcolor

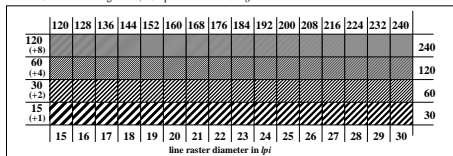


Picture C3: 16 visual equidistant  $L^*$ -gray steps; PS operator: www\* setrgbcolor; use file www.bam.de/EE89/10T/T89E00NA.PS or /T89E00NP.PS/PDF for DPS or PDF systems to complete the figure

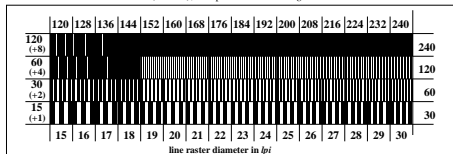
ISO/IEC-test chart no. 3 according to ISO/IEC 15775 and DIS ISO/IEC 19839-X; input: www\*lin 1.0 exp setrgbcolor output: www\*lin 1.0 exp setrgbcolor



Picture C4: Landolt-rings W-N; PS operator: www\* setrgbcolor



Picture C5: Line raster under 45° (or 135°); PS operator: www\* setrgbcolor



Picture C6: Line raster under 90° (or 0°); Use of the PS operator www\* setrgbcolor