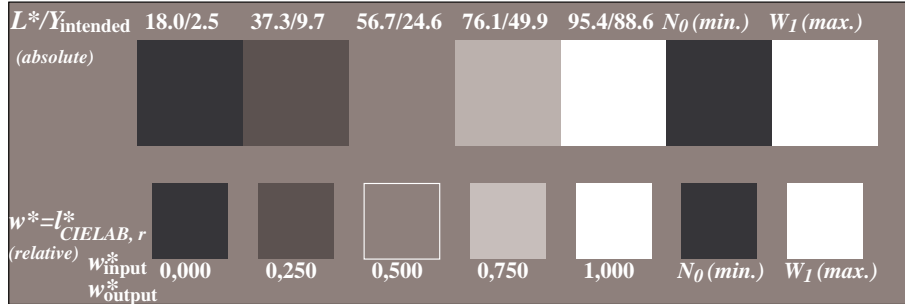


Picture C1: Radial gratings (Siemens-stars) N-W, W-N, N-Z and W-Z; PS operator: *nnn0* setcmykcolor*




Picture C2: 5 visual equidistant L^* -grey steps + N_0 + W_I ; PS operator: *cmy0* setcmykcolor*



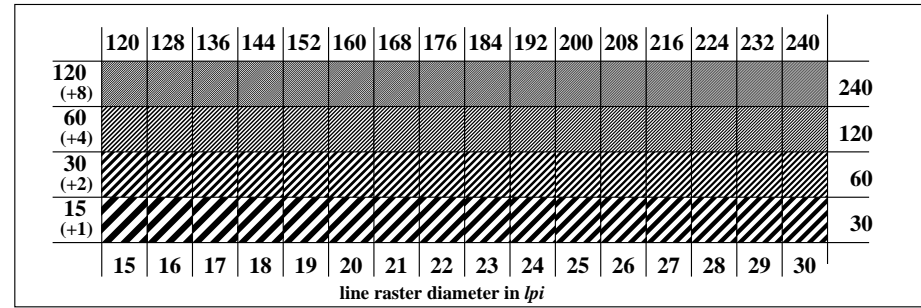
Picture C3: 16 visual equidistant L^* -grey steps; PS operator: *nnn0* setcmykcolor*; use file www.bam.de/KE88/10L/L88E00SA.PS or [/L88E00SP.PS/](http://www.bam.de/L88E00SP.PS/) for DPS or PDF systems to complete the figure

ISO/IEC-test chart no. 3 according to


ISO/IEC 15775 and input: *nnn0*lin 1.0 exp setcmykcolor*
DIS ISO/IEC 19839-X; output: *Startup (S) data dependend*



Picture C4: Landolt-rings W-N; PS operator: *nnn0* setcmykcolor*



Picture C5: Line raster under 45° (or 135°); PS operator: *nnn0* setcmykcolor*



Picture C6: Line raster under 90° (or 0°); Use of the PS operator *nnn0* setcmykcolor*