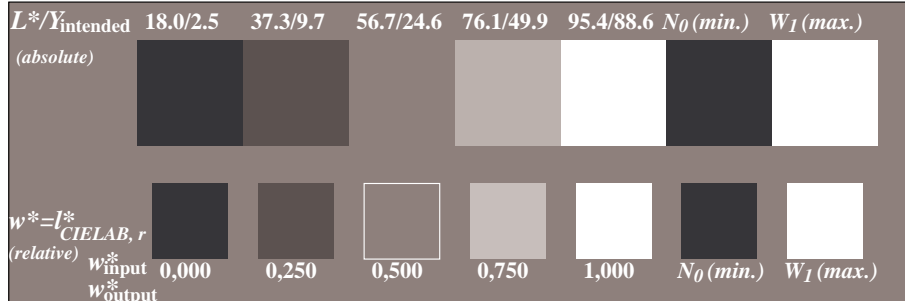
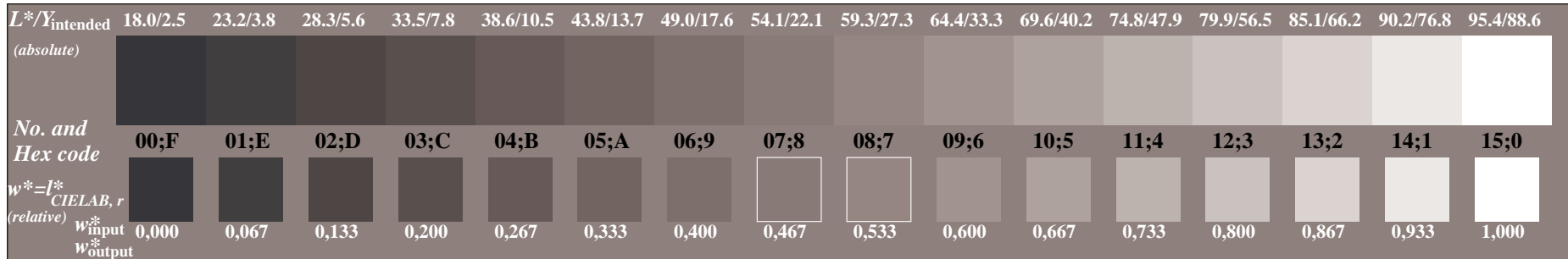

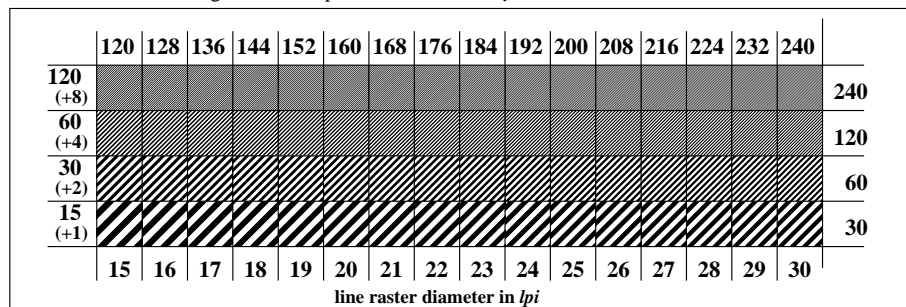
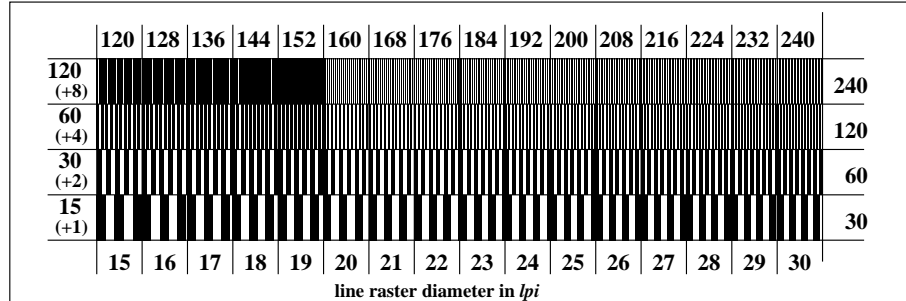
Picture C1: Radial gratings (Siemens-stars) N-W, W-N, N-Z and W-Z; PS operator: *nnn0\* setcmykcolor*Picture C2: 5 visual equidistant  $L^*$ -grey steps +  $N_0$  +  $W_I$ ; PS operator: *cmv0\* setcmykcolor*Picture C3: 16 visual equidistant  $L^*$ -grey steps; PS operator: *nnn0\* setcmykcolor*

ISO/IEC-test chart no. 3 according to

ISO/IEC 15775 and  
DIS ISO/IEC 19839-X;input: *nnn0\*lin 1.0 exp setcmykcolor*  
output: *Startup (S) data depend*Picture C4: Landolt-rings W-N; PS operator: *nnn0\* setcmykcolor*Picture C5: Line raster under 45° (or 135°); PS operator: *nnn0\* setcmykcolor*Picture C6: Line raster under 90° (or 0°); Use of the PS operator *nnn0\* setcmykcolor*

ISO/IEC-test chart no. 3 according to

ISO/IEC 15775 and  
DIS ISO/IEC 19839-X;input: *nnn0\*lin 1.0 exp setcmykcolor*  
output: *Startup (S) data depend*